# **United States Department of Transportation Federal Aviation Administration**

# NOTAM MANAGER USER'S GUIDE Version 3.0

September 2021

# AIM Operations Customer Support 1-866-466-1336

# Hours: 24 hours, 7 days a week

**Disclaimer:** The NOTAM Manager System is subject to periodic upgrades. Therefore, functions may be added or modified that will require updates to this guide.

NOTAM Manager User's Guide, NM R3.0 Version 3.0, June 30, 2021 This page intentionally left blank

NOTAM Manager User's Guide, NM R3.0 Version 3.0, June 30, 2021

# NOTAM Manager User's Guide Document Change Log

Version	Date	Changes		
NM R1.3	10/01/10	1. "Save as Draft" and "Error check" tabs switched		
		2. Feature Manager access enabled to System Administrators only		
		3. Feature Manager enhanced to delete "Groups" created		
		4. Third party NOTAM distribution expanded to all airports		
		5. Email notification added to NOTAM Distribution		
		6. NOTAM Archive Report function added		
NM R1.4	12/31/10	1. Specific Password Reset Instructions		
1111 K1.7	12/31/10	2. Password required to be changed every 180 days		
		3. Minimum Browser Requirements		
		4. NOTAM Distribution – Automatic or On-Demand		
		4. NOTAM Distribution – Automatic of On-Demand NOTAM Distribution can be selected		
		5. Maximum of 20 fax recipients/unlimited email		
		6. Update to Archive Report – Ability to generate report of all active NOTAMs		
		7. Indication when NOTAM has been edited by Third Party		
		8. Feature Manager functionality expanded to both Issuer and Administrator		
NM R1.5	02/25/11	1. Additional status option for Temporary Obstacle		
		2. Braking Action added to Runway (both directions) and		
		Taxiway		
		3. Archive Report now has comment section		
		4. Runway Safety Area added		
		5. Change log for Free Form will include FSS initials		
NM R1.6	04/22/11	1. Ability to submit NOTAMs into Queue beyond 72 hours in advance		
		2. Active and Cancelled NOTAMs can be printed individually from NOTAM Summary Pane		
		3. All users can access and print from NOTAM Archive		
NR D1 5	0.6/20/11	Report Function		
NM R1.7	06/22/11	1. The NOTAM expires icon setting has changed to allow		
NM D1 0	00/17/11	notification from 2-168 hrs.		
NM R1.8	08/17/11	1. Help Desk Number and hours updated		
NIM D1 0	11/11/11	2. Archive Report change (added FICON only) 1. NOTAM (and changed from DA FW to WORK IN		
NM R1.9	11/11/11	1. NOTAM text changed from PAEW to WORK IN		
Patch		PROGRESS		
		2. SURFACE PAINTED HOLD SIGN available in TWY		
NR D1 10	10/08/10	Ground Marking Status scenario		
NM R1.10	12/07/12	1. IRREGULAR SURFACE warning added to Construction Status Scenario		
		2. Aircraft weight over and below was added to restrictions and exceptions		
		3. Ground Marking Status templates updated		
		4. Ability to change ARFF status added		
		5. Free Form Templates updated		
		6. Archive Reports changed to 13 months		
	00/00/110	7. System start time allows for 20 minutes in the past		
NM R1.11	02/08/12	1. Fax Distribution reduced to one fax per NOTAM		

Page iii NOTAM Manager User's Guide, NM R3.0 Version 3.0, June 30, 2021

		2. Arresting Gear Status Template added to directional RWYS
		3. Ground Lighting Scenarios updated
		4. Added Wind Direction Indicator options
NM R1.11 Patch	03/13/12	1. New Field Condition Scenario for reporting FICON NOTAMs
		2. End Times are no longer required for FICON NOTAMs
		3. SA is spelled out as SANDED in NOTAM text
		4. NAC Friction Measuring Device is spelled out as
		NEUBERT AERO CORP
		5. Update to directional RWY Ground Lighting Status Scenario
NM R1.12	04/04/12	1. Directional RWY scenarios updated
		2. Temporary Obstacle Status updated to include full 16 point
		direction
		3. Ability to NOTAM an obstruction reference the distance
		off the APCH END or ARP
		4. Undock Translation window now available in Preferences
		5. Ability to add additional airports in My Profile
		6. Option to Issue Closure "EXCEPT FOR PARKING"
		7. WORK IN PROGRESS drop down options rearranged
		8. Construction Status drop down options rearranged
		9. Lighted Sign Status Scenario updates and Location
		Description box added
NM R1.12 Patch	04/30/12	1. Added CUSTOMS Scenario
		2. Added REIL Status Scenario
NM R1.13	06/06/12	1. Feature Manager options expanded for Administrators
		2. Update to NOTAM Distribution, Details Pane and Archive
		Report for third party non-automatic notification
		3. ILS Hold Short Line option added
		4. Temporary Obstacle Status UNKN contraction translation corrected
		5. Ground Marking, Ground Lighting and Lighted Sign
		Status scenario options updated
		6. User Lockout Notification: Administrators receive email notification
		7. Tail Height option added for CLOSURE Scenario
		8. Added Friction Measuring Device Status under AD
		Keyword
		9. Warning message if Temporary Obstacle height entered is
		over 500 Feet
		10. User Administration tab updated
NM R1.14	08/01/12	1. NOTAM Summary pane updated
		2. NOTAM Details pane updated with Reference ID and "Previous", "Next" tabs
		3. My Profile tab updated
		4. "*" added for required fields
		5. Free Form TWY and Free Form Apron updated
		6. Ability to copy an active NOTAM added
		7. "Lighted" added to Temporary Obstacle Status
		8. "Sign Description" free text box removed from Lighted
		Sign Status, value of 1000 FT increments added
NM R1.15	09/26/12	1. Free Form Scenario Template search box and Contractions

Page iv NOTAM Manager User's Guide, NM R3.0 Version 3.0, June 30, 2021

		Look up search box removed
		2. Comments entered when submitting a NOTAM are now
		populating in the Archive Report
NM R1.15	10/18/12	
Patch		1. Ability to Replace a Free Form NOTAM added
NM R1.16	11/16/12	1. Runway Intersection Hold Sign was renamed LASHO
		2. Changes to Ground Marking Status found under all
		Keywords
		3. "Free Form" scenario available under the Keyword
		Aerodrome
		4. Feature Manager options updated (TWY ALL, TWY ALL
		BTN and TWY ALL EXC)
		5. Decimals may no longer be entered in the "sec" box found
		within the "Temporary Obstacle Status" scenario
		6. "Ground Marking Status" scenario "Marking Type"
		options have been updated
		7. "Lighted Sign Status" scenario "Sign Type" options have
		been updated
		8. "Ground Lighting Status" scenario "Type" options have
		been updated
		9. "Obscured" has been added to the "Status" drop down
		menu for "Ground Lighting Status" scenario for
		directional and non-directional runways
		10. "Partially Obscured" removed from "Ground Marking
		Status" scenario for taxiways, directional and non-
		directional runways
		11. "Reset" button has been added to the Start/End date fields.
		12. "WATERLANE" will now translate without a space in
		between the two words
		13. The naming convention for HELIPADs has been modified
		14. Users with access to the NOTAM Manager Distribution
		List can now enter email addresses with apostrophes
NM R1.17	9/30/13	1. WEF is no longer included before the effective and
		expiration times
		2. PERM is now an optional End Time
		3. The End Time can be designated as estimated (EST)
		4. Sunrise (SR) and Sunset (SS) are now options that can be
		selected as start and end times within a schedule
		5. When multiple non-consecutive days are selected for a
		schedule, they are displayed individually in the NOTAM
		with a space separating them (i.e. THU SAT MON)
		6. When multiple (three or more) consecutive days are
		selected, a hyphen is used instead of listing out all days (i.e.
		THU-SAT)
		7. A search box has been added to the NOTAM Summary
		Pane in order to perform a free text search
		8. Contractions have been added to match the ICAO-accepted
		contractions listed in the JO7340.2D
		9. Cardinal directions will be spelled out when used in
		Taxiway NOTAMs
		10. When creating a NOTAM to change the declared distances
		for a RWY, all 4 lengths must be included in the NOTAM.
		The text "Declared Distance" will now be spelled out in the NOTAM

Page v NOTAM Manager User's Guide, NM R3.0 Version 3.0, June 30, 2021

	Γ	
		11. Pilot Controlled Lighting (PCL) and Frequency Change
		Status scenarios will now populate with the Keyword SVC
		12. Lat/Long coordinates are now required for a Temporary
		Obstacle Status
		13. "Field Condition" scenario has been removed from the
		scenario drop down menu. "Surface Condition" scenario
		remains
		14. The Surface Condition scenario has been changed to 19
		pre-determined options
		15. 1/8 inch and less than 1/8 inch have been added to the
		"depth" drop down menu in the Surface Condition
		scenario. THIN is now defined as less than 1/8 inch.
		16. "Dry" and "Wet" have been added to the list of conditions
		in the Surface Condition scenario
		17. An Observation Time must now be included with all
		Surface Condition (FICON) NOTAMs
		18. Partial Runway Surface Condition NOTAMs are now
		available
		19. Breaking Action NOTAMs are now "FICON" NOTAMs
		20. Friction Measurement NOTAMs are now "FICON"
		NOTAMs
		21. ARFF, Fuel Availability and Friction Measuring Device
		Status will now populate with the Keyword AD
		22. An email will be sent to the NOTAM Originator when a
		Free Form NOTAM is edited, rejected, cancelled or
		replaced by a Flight Service Specialist
NM R1.19	8/1/2014	1. NOTAM Archive Report tab has a new location (for
	0,1,2011	Administrators – now located in the Administrative tool
		bar)
		2. NOTAM Archive Report will generate in a new browser
		screen called "FNS – Reports"
		3. Construction scenario has been removed from the Scenario
		Selector page. Construction can now be found by selecting
		the "Work In Progress" scenario
		4. The Lighted Sign Status scenario now includes Sign
		Description for up to 16000FT
		5. TORA, TODA, ASDA, and LDA values are now allowed to
		be greater or equal to zero "0"
		6. Work In Progress translation is updated to "WIP"
		7. Condition options found in the Surface Condition scenario
		are now listed in alphabetical order
NM R2.7	12/18/2015	1. Contractions have been added to match the ICAO-accepted
		contractions listed in the JO7340.2E
		2. "EST" NOTAMs will expire at their end dates
		3. Added additional reportable contaminants
	1	4. Leading zeros added to Runways – RWY 03 instead of
		RWY 3
		consistency
		6. Reportable Depth Measurement 1/8 in or less = "Thin"
		7. Contaminant depth required on Apron and Taxiway
		<ol> <li>Contaminant depth required on Apron and Taxiway</li> <li>The use of the NOTAM Manager "Threshold</li> </ol>
		7. Contaminant depth required on Apron and Taxiway

Page vi NOTAM Manager User's Guide, NM R3.0 Version 3.0, June 30, 2021

		only be used if the values have been previously reported on
		the FAA 5010 (Airport Master Record) form
		9. In the "Closure" Scenario, Crossing has been added to the
		Operations field for Restrictions and Exceptions
		10. In the Apron and Taxiway Keyword for the Closure
		Scenario, Direction and Length have been added to the
		NOTAM Condition Field
		11. In the "Closure" Scenario in the Apron and Taxiway
		Keyword the Protective Barrier field has been removed
		12. Controlled Burn Heavy Smoke for the Work In Progress
		(WIP) scenario has been removed
		13. Direction and Length have been added to the NOTAM
		Condition Field for the Work in Progress (WIP) scenario
		14. Beacon Status in the Aerodrome Keyword the following
		condition fields have been removed: Intermittent,
		Obscured, On Continuous, Not Rotating (included color
		and direction)
		15. Hydrant has been added to the Delivery Method Field for
		Fuel Availability under the Aerodrome Keyword
		16. Surface Conditions Not Reported scenario has been added
		to the Aerodrome Keyword
		17. The following drop downs for the Wind Indicator Status
		scenario under the Aerodrome keyword have been
		removed: unavailable, unlighted, and not rotating and Out
		of Service has been added
		18. Flagged and Unlighted have been removed from the
		Obstacle Status scenario for the ASN/ASR Known and
		ASN Unknown in the Obstruction Keyword
		19. Moored Balloon and Kite Obstacle scenario has been reinstated (with updated policy requirements) for the
		Obstruction Keyword
		20. On Continuous has been removed from the Runway
		(Directional) keyword for the Approach Lighting System
		Status scenario
		21. Lights Obscured Scenario has been removed from the
		Runway Keyword
		22. Position has been removed from the Runway (Directional)
		Keyword for the Visual Approach Lighting Systems
		(PAPI/VASI) scenario
		23. All Taxiway Lights and Runway Entrance Light have been
		added to the Ground Lighting Status scenario under the
		Taxiway Keyword
NM R2.8	10/1/2016	1. Temporary Feature Manager Group can be created when
		selecting "NEW" to create a NOTAM
		2. RCAM has been added to the Directional Runway
		Keyword in the Surface Condition Scenario
		3. Slippery When Wet has been added to the Scenarios when
		choosing the full length runway
		4. Surface Defects Scenario has been added to the Scenarios
		when choosing the full length runway
		5. Surface Defects Scenario has been added to the Taxiway
		Keyword
		6. Surface Defects Scenario has been added to the Apron
		Keyword

Page vii NOTAM Manager User's Guide, NM R3.0 Version 3.0, June 30, 2021

		7. Surface Conditions Not Reported has been added to the Aerodrome Keyword
NM R2.9	8/2/2019	1. Increased In Queue status from 3 days to 7 days in advance
	01212023	2. Prior Permissions Tab allows both Radio Frequency and
		Phone Number to be entered
		3. Ground Lighting Status Scenario for LGT ALL changed to LGT
		4. Lighted Sign Status Scenario for SIGNS ALL changed to SIGNS
		5. Patchy was added to Taxiway, Heliport, and Apron Surface Condition Scenarios
		6. Conditions Not Monitored has calendar to input the date versus typing in the date in correct format
		7. Updated the heliport descriptor to AD HLP and Seaplane Base descriptor to AD SEAPLANE BASE from AD AP
		8. In the Lighted Sign Status scenario for the Taxiway keyword removed "Unlighted" as an option in the status dropdown
		9. "NATIONAL" is changed to "NTL" in the ICAO and Domestic NOTAM translations for the Closure scenario for all keywords
NM R3.0	Sept 2021	1. Closure/Restriction Notice Tab added
		2. Preview Closure/Restriction Notice button added
		3. Closure/Restriction Notice Diagram added to NOTAM
		Summary Screen
		4. CND option added to Distribution List parameters

## TABLE OF CONTENTS

NOT	AM MANAGER	3
СНА	<b>APTER 1: INTRODUCTION TO NOTAM MANAGER</b>	3
1.	Purpose	3
2.	Content	.3
3.	Intended users	
4.	NOTAM Manager User's Guide	.3
СНА	PTER 2: OVERVIEW OF NOTAM MANAGER	
1.	NOTAM Manager	
2.	Access to NOTAM Manager	
3.	Fill out the appropriate fields and select Submit.	
4.	Email Notification	
5.	Forgot Password	
6.	NOTAM Manager Outage	
7.	Reporting Outage	
8.	NOTAM Manager Uses	
9.	Digital Structure	
10.	Digital Scenarios/Templates	
11.	Digital Scenarios/Templates Concept	
12. 13.	Digital Scenarios/Templates Benefits Free Form NOTAMs	
13.	System Connectivity	
14.	Coordinated Universal Time	
1. 2.	APTER 3: NOTAM MANAGER HOME PAGE AND COMPONENTS 1 NOTAM Manager Home Page Administration (Admin) Toolbar	11
СНА	PTER 4: ACTION TOOLBAR2	4
1.	Action Toolbar	24
2.	The Cancel, Replace, and Copy tabs	26
3.	The Edit, Delete, Error Check, Save and Submit tabs	26
СНА	PTER 5: AIRPORT PANE2	8
1.	Airport Pane	28
2.	Airport selection	
3.	Contents	
4.	Using Airport Pane	
5.	NOTAM Status Tool	29
СНА	PTER 6: NOTAM SUMMARY PANE3	1
1.	Purpose	
2.	Content	
3.	Column Headers	32
	PTER 7: HOW TO USE NOTAM SUMMARY PANE	
1.	Sorting to find NOTAMs in NOTAM Summary Pane	
	Page NOTAM Manager User's Guide, NM R3	

Version 3.0, June 30, 2021

2.	Opening the NOTAM Details Pane	
3.	NOTAM Details Pane	
4.	Contents	
5.	NOTAM Editor Pane	
6.	Purpose	
7.	Using the NOTAM Editor Pane	
СНА	PTER 8: CREATING A NEW NOTAM	39
1.	Creating a New NOTAM	
2.	Editor Pane	
3.	NOTAM Submission and Confirmation	
CHA	APTER 9: CANCELLING, REPLACING AND COPYING NO	
1.	Cancelling a NOTAM	
2.	Replacing an Active NOTAM	
3.	Copying an Active, Cancelled or Expired NOTAM	
СНА	APTER 10: DRAFT NOTAMs	55
1.	Saving and Editing a NOTAM as a Draft	
2.	Deleting a draft NOTAM	
3.	Error-checking a Draft NOTAM or a NOTAM not yet submitted	
4.	Submit NOTAM	
СНА	<b>APTER 11: ENTERING A FREE FORM NOTAM</b>	
1.	Creation of Free Form NOTAMs	
2.	Cancellation of Free Form NOTAMs	
СНА	PTER 12: HELP	65
1.	AIM Operations Customer Support	
2.	Help Desk	65
Арр	endix 1. JO 7340.2K - Contractions	66
	endix 2. JO 7930.2S - Notices to Airmen (NOTAM)	
γhh	endix 2. <u>50 / 550.25 - Notices to Airmen (NOTAW)</u>	07
Арр	endix 3. <u>Advisory Circular 150/5200-28F</u>	68
App	endix 4. Advisory Circular 150/5200-30D	69

# NOTAM MANAGER User's Guide

## CHAPTER 1: INTRODUCTION TO NOTAM MANAGER

#### 1. Purpose

The purpose of this document is to serve as a resource for users of NOTAM Manager in support of their responsibility to create, modify, and manage Notices to Airmen (NOTAMs).

Access to NOTAM Manager is only provided to approved NOTAM Manager Administrators and Issuers. Follow the steps outlined in Chapter 2 to acquire access.

#### 2. Content

This guide provides information on the features of the NOTAM Manager, its functionality, and the processes required for creating, modifying, and tracking NOTAMs. The guide includes examples of NOTAM screenshots and processes designed to help the user understand how various NOTAM tasks may be performed.

#### 3. Intended users

This guide is intended for use by individuals authorized by an appropriate Airport Authority to operate as an Administrator or an Issuer in NOTAM Manager.

#### 4. NOTAM Manager User's Guide

The NOTAM Manager User's Guide can be accessed by selecting the Help tab. (For details, see **Page 23**)

Page 3 NOTAM Manager User's Guide, NM R3.0 Version 3.0, June 30, 2021

## CHAPTER 2: OVERVIEW OF NOTAM MANAGER

#### 1. NOTAM Manager

NOTAM Manager can be accessed at:

Production: https://notams.aim.faa.gov/dnotam/ Demo: https://notamdemo.nas.faa.gov/dnotam/

#### 2. Access to NOTAM Manager

Follow the steps outlined in this section to acquire access.

To register your user name and password click **New User Registration** and select User Type such as Airports, Towers, OCC, SOC, Flight Inspection, or DOD.

		Login to Digital NOTAM Manager
	Username:	
	Password:	
		Sign in
New User		
Registration	New	User Registration   Forgot my Password

#### **Figure 1: New User Registration**

**NOTE:** NOTAM Manager Administrators:

To maintain an accurate NOTAM user list, provide National Airspace Integration Support Contract (NISC) with updated lists when additions/deletions occur (call 816-329-2550 or email NOTAMMGRHELPDESK@faa.gov). 3. Fill out the appropriate fields and select Submit.

		User Registration Form	
	All fields marked (*) are required.	· · · · · · · · · · · · · · · · · · ·	
	Airports O Towers O OCC O SOC O File	ight Inspection O DOD	Enter FAA Airport 3-character Designator
	Domestic Airport Designator (Example: DEN	, JFK, BWI):*	
Enter the	Job Title*	Organization*	
Airport	First Name*	Last Name*	
Operations phone	Rank	Email*	
number	Phone*	Fax	Radio MHz
	Address*	Address	
	City*	State* -Choose State-	▼ Zip Code*
	Password *	8 Characters or more	
	Retype Password *	At least one Letter     At least one Number	
		At least one special chara	cter (e.g., !@#\$%^&*)
		Both passwords typed mu	st match
		Submit Cancel	
	Submit		

**Figure 2: Select Submit** 

### 4. Email Notification

Once the user's access has been approved, the user will be notified via email of the approval. You can then login to the NOTAM Manager site. Your username will be the email address you entered on the registration form.

**NOTE:** Passwords are required to be changed every 90 days.

Page 5 NOTAM Manager User's Guide, NM R3.0 Version 3.0, June 30, 2021

#### **Figure 3: Select Sign in**

	Login to Digital NOTAM Manager		
Username:	jane.doe@flyairport.com		
Password:	••••••		
Sign In <u>New L</u>	Sign in User Registration   Forgot my Password		
Por Assistance: Please Click here			

**NOTE:** User will be locked out if five unsuccessful login attempts are made. NOTAM Manager Administrator(s) will receive an email notification regarding the locked out user.

### 5. Forgot Password

In case of forgotten password, select "Forgot my Password."

**Figure 4: Forgot Password** 

Username:	Login to Digital NOTAM Manag	ger
Password:	Sign in	Forgot My Password
<u>New U</u>	ser Registration   Forgot my	Password
9	For Assistance: <u>Please Cli</u>	<u>ck here</u>

		Figure 5: Password Rese	t
		Login to Digital NOTAM Manag	er
	Username:		
	Password:		
		Sign in	
Enter email and last name. Click	Enter followi Email:	ng information to reset your pas jane.doe@flyairport.com	sword Required
Submit to reset password.	Last Name:	Doe	Required
		Cancel Submit	

## **Figure 6: Password Reset Instructions**

tion
Instructions for resetting the password will be sent to your email: jane.doe@flyairport.com Close

FNS-NOTAM Manager Password Reset Instructions

"Hello

Here are the instructions for resetting your password to access the FNS NOTAM Manager application.

Please click the link below OR copy and paste the link into a web-browser like Firefox or IE.

http://notamdemo.aim.nas.faa.gov/dnotam/index.html?PR=1927695511288287406249

FAA FNS Team"

#### 6. NOTAM Manager Outage

In the event NOTAM Manager is unavailable, Flight Services remains as the back-up.

#### 7. Reporting Outage

If NOTAM Manager is out of service and it is NOT a known scheduled outage; for assistance please contact:

AIM Operations Customer Support: 1-866-466-1336 Hours: 24 hours, 7 days a week

#### 8. NOTAM Manager Uses

NOTAM Manager can be used to:

- Quickly and accurately input digital NOTAM data
- Display digital information in the US NOTAM System
- Submit NOTAMs via the Internet
- Track NOTAMs
- View NOTAMs in multiple formats (Domestic, International Civil Aviation Organization (ICAO) and Plain language)
- View data in graphical format
- Draft NOTAMs
- Replace NOTAMs
- Cancel NOTAMs

#### 9. Digital Structure

NOTAM Manager requires adherence to a specific digital structure such as:

• NOTAMs are formatted in United States NOTAM System (USNS) compliant format, to include specific content and format for items such as dates, times, and airfield nomenclature.

#### **10. Digital Scenarios/Templates**

Digital templates have been developed to help Users enter NOTAMs based upon the policy and business rules outlined in Appendix 2, FAA Order JO 7930.2S – Notices to Airmen (NOTAM); Appendix 3. Advisory Circular 150/5200-28F; and Appendix 4. Advisory Circular 150/5200-30D.

#### 11. Digital Scenarios/Templates Concept

Templates are contained within NOTAM Manager for the development of correctly formatted NOTAM data.

Through the use of these templates, options are linked to keywords, such as Taxiway or Apron. This creates a list of properly formatted attributes about that keyword which a NOTAM might include. For example, when the keyword Apron is selected, a list of Aprons or Ramps at the airport appears that is accompanied by a list of conditions for each Apron or Ramp to include: closure, lights out of service, work in progress, etc.

#### 12. Digital Scenarios/Templates Benefits

NOTAM Issuers benefit from the use of templates. These include:

- Auto formatting
- Increased accuracy of the NOTAM
- Inclusion of all required fields that must be populated
- Reduces the requirement to remember contractions

#### 13. Free Form NOTAMs

In rare cases, it will be necessary to enter NOTAMs for which a template does not exist. In these cases, the Free Form NOTAM process needs to be used.

- a. Free Form NOTAMs will not be sent directly to the US NOTAM System, but instead go through Flight Service for validation and transmission. The time period from submission to publication will be increased with the use of Free Form NOTAMs.
- b. A Free Form NOTAM is not a digital NOTAM.

#### 14. System Connectivity

NOTAM Manager is connected to the USNS via the Internet. Minimum browser requirements for NOTAM Manager are Mozilla Firefox® or Chrome.

System users can access NOTAM Manager via their Personal Computer (PC). Connectivity to NOTAM Manager via the Internet is indicated on the NOTAM Manager page by a green dot in the lower right corner next to the words "Connected to NOTAM Manager". When connectivity has been lost, the green dot turns red with an X in the center.

## **15.** Coordinated Universal Time

Coordinated Universal Time (UTC) is the required time format when issuing a NOTAM. UTC is standard across all time zones and areas, and the current UTC time is displayed on the NOTAM Manager page in the upper right-hand corner below the words "NOTAM Manager."

## CHAPTER 3: NOTAM MANAGER HOME PAGE AND COMPONENTS

#### 1. NOTAM Manager Home Page

The NOTAM Manager Home page window is the first window to open after the login screen. This section describes what the user will see when NOTAM Manager is first opened.

New 🍦 🍄 Cancel 🖨 Rep	lace 📓 Copy	E Edit	🗊 Delete 🛛 Error Check 📲 Save 🛽	🖹 Change Log 🏻 🍟 Sub		ministratio	n Toolbai	
ers	NOTAM S	Summary				Ro	ws: 50 Page:	1 Go Page 1 of 1
Airports	Feature	Condition			Number	Start Date UTC	End Date UTC	Status
MCI-Kansas City Intl 🗸	CND M.	and the second s	e Closure/Restriction Graphic		N/A	N/A		Active
ior rundo org mi	Taxiway		N RWY 09/27 AND TWY C REMOVED 21		01/176	01/12/2021 2259	PERM	Active 🖲
eyword-All 19,0	Aerodrome		IN ON AIRPORT - SEE CONSTRUCTION		N/A	04/29/2016 1148		Active
Aerodrome	Taxiway	MCI TWY L CLS	D TO ACFT WINGSPAN MORE THAN 118	FT 1906181438-PERM	06/149 🗷	06/18/2019 1438	PERM	Active 1
Apron	Taxiway	MCI TWY C2 CI	ANGED TO TWY C3 2101122254-PERM.		01/172 🛃	01/12/2021 2254	PERM	Active 0
	Taxiway	MCI TWY C4 CI	ANGED TO TWY C5 2101122255-PERM.	a -	01/174 📝	01/12/2021 2255	PERM	Active 🖲
Obstruction	Taxiway	MCI TWY C5 BT	N TWY C AND TWY D CLSD 2101122257	-PERM	01/175 🗷	01/12/2021 2257	PERM	Active 0
Runway 770	Taxiway	MCI TWY C3 CI	ANGED TO TWY C4 2101122255-PERM.		01/173 📝	01/12/2021 2255	PERM	Active 0
Taxiway (110)	Runway	MCI NAV ILS R	WY 01L U/S 2104261300-2211252200		04/162	04/26/2021 1300	11/25/2022 2200	Active
atus	Runway	MCI NAV ILS R	VY 19R U/S 2104261300-2211252200		04/161	04/26/2021 1300	11/25/2022 2200	Active
All 🕦	Taxiway	MCI TWY L BTM	TWY A AND TXL L1 CLSD 2104191303-2	205312300EST	04/150	04/19/2021 1303	05/31/2022 2300EST	Active
Active  Activation In Progress	Taxiway	MCI TWY B BT	TWY D AND TWY A6 CLSD 2104191302	2205312300EST	04/149	04/19/2021 1302	05/31/2022 2300EST	Active
Cancelled	Taxiway	MCI TWY A10 F	LDG PSN SIGN LGT U/S 2105111604-211	2312300EST	05/037	05/11/2021 1604	12/31/2021 2300EST	Active
Cancellation In Progress Draft	Runway	MCI RWY 01L/1	9R CLSD 2104261300-2111302300EST		04/184	04/26/2021 1300	11/30/2021 2300EST	Active
Error Activating	Taxiway		SD 2104271204-2111302300EST		04/191	04/27/2021 1204	11/30/2021 2300EST	Active
Error Cancelling	Taxiway	MCI TWY A11 S 210427133	FC PAIN DIRECTIONAL SIGN FOR R	WY 01L/19R NOT STD	04/192 📝	04/27/2021 1339	11/30/2021 2300	Active
Expired	Runway	MCI RWY 01	000000000000000000000000000000000000000		04/157	04/26/2021 1300	11/25/2021 2300	Active
Activation Faxed	1 Runway	MCI RWY (			04/160	04/26/2021 1300	11/25/2021 2300	Active
Cancellation Faxed	Runway	MCI RWY 1	NOTAM		04/158	04/26/2021 1300	11/25/2021 2300	Active
In Queue	Runway	MCI RWY	Summary Pane		04/159	04/26/2021 1300	11/25/2021 2300	Active
Airport Pane							Connect	

### **Figure 7: Primary NOTAM Window**

#### 2. Administration (Admin) Toolbar

The Admin Toolbar is located on the upper right side of the NOTAM Manager Home page. It contains NOTAM Manager, Feature Manager, User Administration (only available to the System Administrator(s)), Closure/Restriction NOTAMs (only available to the System Administrator(s)), Reports, My Profile, Preferences, Feedback, Help, and Logout. The Admin Toolbar is used to modify your account and provide feedback. Use the My Profile tab to change your password or personalized information. The Preferences tab is used to change the way the application works with your account.

Page 11 NOTAM Manager User's Guide, NM R3.0 Version 3.0, June 30, 2021

#### Figure 8: NOTAM Manager

NOTAM Manager | Feature Manager | Reports | User Administration | Closure/Restriction NOTAMs | My Profile | Preferences | Feedback | Help | Logout

a. *NOTAM Manager* Tab – Returns the User to the NOTAM Manager Home Page.

#### Figure 9: Feature Manager

NOTAM Manager Feature Manager Reports | User Administration | Closure/Restriction NOTAMs | My Profile | Preferences | Feedback | Help | Logout

b. *Feature Manager* Tab – Feature Manager provides the ability to create a group of features for Taxiways and Apron/Ramps and issue a NOTAM on them as a group. This group will appear in the list of features when creating a new NOTAM.

For example, **ALL TWYS WEST OF RWY 18/36**, and **TWY A, B, C, TWY D BTN TWY C AND TWY A**. This feature is accessible to both NOTAM Issuer and Administrator. It enables the Issuer the capability to create multi-segment NOTAMs.

eature Manager Create / Modify Group. All fields marked (	) are required.	Select Taxiway or A	pron	_	
Add Designator	*Feature Type: *Group name: the check box to en" Drop-downs): Between: YS And: inter Description:	Taxiway		signator YY AA YY AA YY AS Lit	beete
US FAA (This will be the text a IDEN XXXXX DEN T Preview of the NOTAM D text		A, AA, AN, AS	group –	escription of Optional (for al use only)	Save group

#### Figure 10: Feature Manager (Create Group)

**NOTE:** The saved group will appear in the TWY or APRON Designator list when creating a new NOTAM.

**NOTE:** If your airport is trained and authorized to use automated Closure/Restriction Notices, be aware that the notice will only display groups containing full taxiways.

e Manager Create / Modify Group. All fields ma	rked (") are required.	_		ose the Group te to be deleted.	
2. Select TWY	*Feature Type:	Taxiway	Ivan	le to be deleted.	Delete
	*Group name:	GROUP-RWY 7/25 COMPLEX		TWY B	8
OF APRON.	salect the check how to	TWY AN SPOT 3W	-	TWY B4 BTN DEICE PAD WA SOUTH ACCESS AND RWY 07/25	
- "E	Between" Drop-downs):	TWY AS SPOT 2E TWY AS SPOT 2W TWY B		TWY G BTN TWY AA AND RWY 07/25 TWY B10 TWY B9	0
1. Select Feature	Between:	-Select Value	•	TWY BS	
Manager in the	And:	Select Value	•	TWY B7	8
Administration		Add designators with a sing	le click Add	TWY B3	
US FAA (This will be the IDEN XXXXX DEN TWY B, B2, B3 G BTN TWY AA AND RWY 077 PAD WA SOUTH AG	3, 87, 88, 89, E 25, TWY 84 BT	Do you really want to delete the group t		Yes 4. Select d	elete
Update Feature				<b>4</b> . Selecto	ciett.
Select Feature Select Directi	on Select Designator	E OL IN			_
TWY ALL V North	* RWY 07/25	— 5. Select Ye	s in the		

Figure 11: Feature Manager (Delete Group)

#### Figure 12: Reports

NOTAM Manager | Feature Manager | Reports | User Administration | Closure/Restriction NOTAMs | My Profile | Preferences | Feedback | Help | Logout

**c.** *Reports* tab – Enables the User to request archived NOTAMs (issued, cancelled, and expired) from the past 13 months, but can only retrieve 62 days at a time. The User can also request additional reports sorted by NOTAM originator, activation date/time, expiration time, NOTAM keyword and Field Condition (FICON only). These reports can be downloaded for immediate utilization, saved, or printed. The User can also request a report for just NOTAMs that were created in NOTAM Manager.

**NOTE:** The NOTAM Coordination Report will also display in an Excel® spreadsheet format. It will display any coordination recorded within the "Notify" list.

Information provided in Archive reports includes Reference ID, NOTAM number, Keyword, Start/End Dates UTC, Issue Date, Status, NOTAM Text, NOTAM Originator, Cancelled by, Cancellation Date, and Cancellation/Activation Notes.

FNS-Reports	Civil Airport NOTAM Re	port	3. C	lick Ru								ctr.kynard@	<u>faa.gov</u> Feedback Lo
Q 🦯 🚥 🥥		Run 521	luiar recorus:					4.	NOTA			🔹 1 of 21	1 🔿 🗷   sqî 🖻
Available Reports		Refe	re NOT	Ke Start Date	End Date	Issue Dat	Status 1		will p	opulat	e	Cancelled	Cancellati Act ition
Civil Airport Coordination	n Report	Land Land	2713 03/736	RWY 04/01/201	11/15/2019.	03/29/201	Cr UFK	<				03/29/201	Replaced
ivil Airport NOTAM Rep		E 5300	2740 03/737	RWY 04/01/201	11/15/2019.	03/29/201	Canc UFK	< 03/737 JFI	K RWY 13L/31.	James Cic.	James Cic	03/29/201	Replac
Coordination Activity FS		1 50	lo et tra		11/15/2019.	03/29/201	Active IJFK	< 03/738 JFI	K TWY YA BTN	James Cic.			
Count of NOTAMs by Ef		1. se	lect typ	ре <sub>01</sub>	11/15/2019.	03/29/201	Active IJFK	< 03/739 JFI	K TWY UA CL		CHAL	1 A .	
Count of NOTAMs by Ef	NII submitter	of	report	D1	08/25/201	03/29/201	Active IJFK	< 03/740 JFI	K TWY U CLS	ຸ ວ.	Спск	nere to	o display
				.01	08/25/201	03/29/201	Active IJFK	C 03/741 JFI	K TWY U WIP		NOTA	Ms in	an Excel
Filter Name	Filter Value	5300	2831 03/742	TWY 04/01/201	05/27/201	03/29/201	Canc IJFK	< 03/742 JFI	K TWY C BTN .		sprood	Ichoot	
ocation	JFK	5300	2833 03/743	TWY 04/01/201	06/28/201	03/29/201	Canc IJFK	< 03/743 JFI	K TWY Y BTN .		spread	isneet	
Status	Active,Cancelled,Expired	5300	2849 03/744	TWY 04/01/201	06/21/201	03/29/201	Canc IJFK	< 03/744 JFI	K TWY DB BT	. Ja			
Keyword		5300	2869 03/745	TWY 04/01/201	06/21/201	03/29/201	Canc UFK	< 03/745 JFI	K TWY D BTN .	James Cic.	James Cic	06/20/201	Replaced
Date Range (Start)	04/01/2019	5300	2874 03/746	TWY 04/01/201	08/25/201	03/29/201	Active UFK	< 03/746 JFI	K TWY C BTN .	James Cic.			
Date Range (End)	04/30/2019	5300	2890 03/747	TWY 04/01/201	05/27/201	03/29/201	Canc IJFK	< 03/747 JFI	K TWY C BTN .	James Cic.	James Cic	04/22/201	Replaced
Field Condition		5300	2913 03/748	TWY 04/01/201	05/27/201	03/29/201	Canc IJFK	< 03/748 JFI	K TWY C BTN .	James Cic.	. Roberto Fr	04/01/201	Replaced
Airport User (ex. John S	s	5300	2934 03/749	TWY 04/01/201	07/15/201	03/29/201	Canc UFK	< 03/749 JFI	K TWY W BTN	James Cic.	James Cic	06/20/201	Replaced
M Airport NOTAMs		5300	2939 03/750	TWY 04/01/201	08/25/201	03/29/201	Active UFK	< 03/750 JFI	K TWY CB BT	. James Cic.			
			2947 03/751	TWY 04/01/201	05/27/201	03/29/201	Canc UFK	< 03/751 JFI	K TWY C BTN .	James Cic.	James Cic	05/24/201	Replaced
2 CB-1-				WY 04/01/201								04/24/201	Replaced
2. Click	in the empty sp	ace to	una	WY 04/01/201		03/29/201	Active IJFK	< 03/759 JFI	K RWY 13L/31.	James Cic.			
under	r the Filter Valu	e colu	mns.	MY 04/01/201					K RWY 13L/31.				
Ontio	and will then one	con fo		MY 04/01/201								03/31/201	Hazard no
-	ons will then app	ear 10	1	WY 04/01/201					K RWY 04R/22.		Nancy Torres	04/01/201	
each	filter.			VY 04/01/201									
				WY 04/01/201		04/01/201			K RWY 31R AL				
			8/12 04/002	TWY 04/01/201					K TWY ZA CLS			06/20/201	Replaced
		5301	8376 04/003	SVC 04/01/201	11/17/2019.	04/01/201	Active IJFK	< 04/003 JFI	K RWY 31R RV	MARC BE			

**Figure 14: User Administration** 

NOTAM Manager | Feature Manager | Reports User Administration Closure/Restriction NOTAMs | My Profile | Preferences | Feedback | Help | Logout

d. *User Administration Tab (only available to NOTAM Manager Administrator Roles)* – This tab is used to approve Users for Access, to Lock and Unlock Users out of the system, when appropriate, to Search Users, and for Third Party NOTAM Distribution.

User Admin Navigator	Approve Users						
& User Administration	💫 Search (EX: John, AC	Y, DEN, role, organization)	٩			🖲 🕘 1-15 of	177 🕨 🕅
Approve Users	Name	EMail	Role, Organization	Contact Information	Location	Action	Action
NOTAM Distribution	John Doe	email@airport.com	Airport Manager	Ph:1234567890	NKT	Approve	8 Reject
	Jane Doe	email@airport.com	Airport Manager	Ph:1234567890	TLH	Approve	8 Reject
	John Doe	email@airport.com	Airport Manager	Ph:1234567890	091	Approve	8 Reject
	Jane Doe	email@airport.com	Airport Manager	Ph:1234567890	VPS	Approve	8 Reject
		email@airport.com	Airport Manager	Ph:1234567890	LSV	Approve	8 Reject
1. Select Aj	pprove Users.	amail@airport.com	Airport Manager	Ph:1234567890	CRW	Approve	8 Reject
2. Click Ap	-	email@airport.com	Airport Manager	Ph:1234567890	DEN	Approve	8 Reject
Reject in column(s	the action	amail@airport.com	Airport Manager	Ph:1234567890	MLU	Approve	8 Reject
comm(s		email@airport.com	Airport Manager	Ph:1234567890	CEF	Approve	8 Reject
	Jane Doe	email@airport.com	Airport Manager	Ph:1234567890	COF	<b>2</b>	<b>8</b>

Figure 15: Approve Users for Access

Page 14 NOTAM Manager User's Guide, NM R3.0 Version 3.0, June 30, 2021

User Admin Navigator	Unlock Users						]
🕘 🏯 User Administration	& Search (EX:	John, ACY, DEN, role, organization)	્		R	1-15 of	554 🕨 M
Approve Users	Name	EMail	Role, Organization	Contact Information	Location	Action	Action
Unlock Users	John Doe	email@airport.com	Airport Manager	Ph:1234567890	INL	unlock	Remove
	Jane Doe	email@airport.com	Airport Manager	Ph:1234567890	PHX	nlock	Remove
	John Doe	email@airport.com	Airport Manager	Ph:1234567890	3MY	unlock	Remove
	Jane Doe en	email@airport.com	Airport Manager	Ph:1234567890	PIA	nlock	Remove
		cort.com	Airport Manager	Ph:1234567890	PGD	unlock	Remove
1. Select U	Unlock Us	ers. <sup>rt.com</sup>	Airport Manager	Ph:1234567890	GPI	unlock	Remove
2. Click U	J <mark>nlock or</mark>	rt.com	Airport Manager	Ph:1234567890	SFF	unlock	Remove
	e in the ac	ction <sub>rt.com</sub>	Airport Manager	Ph:1234567890	GEG	unlock	Remove
column	i(s).	rt.com	Airport Manager	Ph:1234567890	RIW	unlock	Remove
	Jane Doe	email@airport.com	Airport Manager	Ph:1234567890	RIW	unlock	Remove
	John Doe	email@airport.com	Airport Manager	Ph:1234567890	3N8	unlock	Remove
	Jane Doe	email@airport.com	Airport Manager	Ph:1234567890	GCN	unlock	Remove
	John Doe	email@airport.com	Airport Manager	Ph:1234567890	JAX	unlock	Remove
	Jane Doe	email@airport.com	Airport Manager	Ph:1234567890	GGW	<b>n</b> lock	Remove
	John Doe	email@airport.com	Airport Manager	Ph:1234567890	GSO	<b>n</b> Unlock	Remove

## Figure 16: Unlock Users

## Figure 17: Search Users

🛱 User Admin Navigator	Unlock Users						Į.
User Administration	🂫 Search (EX:	John, ACY, DEN, role, organization)	Type Name Here		н	1-15 of	554 🕨 H
Approve Users	Name	EMail	Role, Organization				Action
Unlock Users	John Doe	email@airport.com	Airport Manager	Search Enter Airport/	0.501.50	tter	Remove
	Jane Doe	email@airport.com	Airport Manager	ID or individ	dual name		Remove
	John Doe	email@airport.com	Airport Manager	Ph:1234567890	ЗМҮ	Unlock	Remove
	Jane Doe	email@airport.com	Airport Manager	Ph:1234567890	PIA	unlock	Remove
	John Doe	email@airport.com	Airport Manager	Ph:1234567890	PGD	unlock	Contraction Contra
	Jane Doe	email@airport.com	Airport Manager	Ph:1234567890	GPI	unlock	Remove
	John Doe	email@airport.com	Airport Manager	Ph:1234567890	SFF	unlock	C Remove
	Jane Doe	email@airport.com	Airport Manager	Ph:1234567890	GEG	unlock	Remove
	John Doe	email@airport.com	Airport Manager	Ph:1234567890	RIW	unlock	Remove
	Jane Doe	email@airport.com	Airport Manager	Ph:1234567890	RIW	unlock	Remove
	John Doe	email@airport.com	Airport Manager	Ph:1234567890	3N8	unlock	Remove
	Jane Doe	email@airport.com	Airport Manager	Ph:1234567890	GCN	unlock	Remove
	John Doe	email@airport.com	Airport Manager	Ph:1234567890	JAX	unlock	Remove
	Jane Doe	email@airport.com	Airport Manager	Ph:1234567890	GGW	unlock	Remove
	John Doe	email@airport.com	Airport Manager	Ph:1234567890	GSO	unlock	Remove

Page 15 NOTAM Manager User's Guide, NM R3.0 Version 3.0, June 30, 2021



Figure 18: NOTAM Distribution: Third Party Notification

**NOTE:** "NOTAM Status to Transmit" is used for Third Party notification of NOTAM Activation and Cancellation. NOTAM Manager will generate a fax (maximum of one fax number) or email (unlimited) to Third Parties after a NOTAM number is assigned and the NOTAM status is "Active." The information will include:

- 1. Airport Name
- 2. User Name
- 3. User Phone Number
- 4. User fax number (if available)
- 5. NOTAM number
- 6. Domestic NOTAM Text
- 7. Comments (if applicable)
- 8. Date and time of transmission

**NOTE:** Only your Airport's Distribution List will be accessible to you.

ve Users	Location	То	Company	EMail/Fax	N	OND	Active	Concollor	1 Auto D	intribution	Last Updated	A1 1	pdated B
	CVG	Jane Doe	Airport Admin	email@airport.com	Y	W GND	X	V	Y	ISUIDUUUII	04/26/2017 14		poated 6 ane Doe
ck Users	CVG	John Doe	Airport Admin	email@airport.com			Y	Y	Y		06/15/2015 11		ohn Doe
M Distribution	CVG	Jane Doe	Airport Admin	email@airport.com			Ý	Y	Y		04/26/2017 14		ane Doe
	CVG	John Doe	Airport Admin	email@airport.com			×	Y	Ý		10/19/2017 15		ohn Doe
	CVG	Jane Doe	Airport Admin	email@airport.com			Ý	Y	Y		05/10/2017 04		ane Doe
	CVG	John Doe	Airport Admin	email@airport.com			Ŷ	Ŷ	Ý		10/16/2017 14		ohn Doe
	CVG	Jane Doe	Airport Admin	email@airport.com	Y		Y	Y	Y		06/01/2015 22		
	CVG	John Doe	Airport Admin	email@airport.com			Ŷ	Y	Ŷ		06/01/2015 22		ohn Doe
	CVG	Jane Doe	Airport Admin	email@airport.com			Y	Ŷ	Y		06/01/2015 21		ane Doe
	CVG	John Doe	Airport Admin	email@airport.com			Ŷ	Ŷ	Ŷ		04/21/2017 18		ohn Doe
	CVG	Jane Doe	Airport Admin	email@airport.com			Y	Y	Y		06/01/2015 22		ane Doe
	CVG	John Doe	Airport Admin	email@airport.com			Ý	Ŷ	Ŷ		06/01/2015 22		
	CVG	Jane Doe	Airport Admin	email@airport.com			Ŷ	Ŷ	Y		06/01/2015 22		
	CVG	John Doe	Airport Admin	email@airport.com			Ý	Ŷ	Ŷ		06/01/2015 21		ohn Doe
	CVG	Jane Doe	Airport Admin	email@airport.com			Y	Ŷ	Y		06/01/2015 19		ane Doe
	CVG	John Doe	Airport Admin	email@airport.com			Ŷ	Ŷ	Ŷ		06/01/2015 22		ohn Doe
	CVG	Jane Doe	Airport Admin	email@airport.com			Y	Y	Y		06/01/2015 22		ane Doe
	01/0	Income Contra		inter Conservations			÷.	÷			0010412045 22		
									Rows:	50 P	age: 1 <u>Go</u>	Page 1	of 4 😕
	Recip	ient Information, Field	s marked * are mandatory.										
	○ Fa:	<*	O Phone	•	○ EMa	il*							
	To *		Company	1	Locatio	n* M0	CI-Kansa	City Intl		~			
atic	NOTA	M Status to transmit*											
	Ne Ne	w CND Email Notificat	ions										
oution			-				_						
	Ac	tive Cancelled	Automatically Notif	ly (Active/Cancelled) Close	Reset	Save							

Figure 19: NOTAM Distribution Automatic/On-Demand Option

The Administrator can select between an automatic and on-demand distribution option. The default option is Automatic, which means a separate fax or email is sent out by the system automatically each time a NOTAM is issued or cancelled. If you prefer this option, make sure the "Turn Off Automatic Distribution" is **unchecked**.

When using the On-Demand option, fax/email will not be sent out automatically. Instead, it will be collected and stored until the Administrator manually presses the "Send Fax/Email button". If you prefer this option, make sure the "Turn Off Automatic Distribution" is **checked**. The benefit of using the On-Demand option is that in place of sending one fax/email per NOTAM, the system will combine all the NOTAMs that have not been distributed and include them in one fax/email. This has the potential to reduce the number of faxes/emails the user receives.

**NOTE:** Once you make a selection between Automatic vs On-Demand, that option will remain in place until the Administrator changes the selection.

When the "New CND Email Notifications" box is checked, the user will receive an email when a new CND is created that states:

"New Closure/Restriction Diagram is now available for XXX.

Mail generated from: https://notamsmo.aim.faa.gov/dnotam

Please note: This email has been auto-generated by the Digital-NOTAM system and the replies to this email are not tracked by any individual."

The user will also receive an email when the CND is expired or cancelled in NOTAM Search.

Page 17 NOTAM Manager User's Guide, NM R3.0 Version 3.0, June 30, 2021

a Hears		Distribution List (Select en	-			-	Close	Delete		Export Lis
-	ocation		Company	EMail/Fax			ve Cancelle		ution Last Updated At	Updated By
	VG	Jane Doe	Airport Admin	email@airport.com	Y	Y	Y	Y	04/26/2017 14:44	Jane Doe
	VG	John Doe	Airport Admin	email@airport.com		Y	Y	Y	06/15/2015 11:10	John Doe
	VG	Jane Doe	Airport Admin	email@airport.com		Y	Y	Y	04/26/2017 14:44	
	VG	John Doe	Airport Admin	email@airport.com		Y	Y	Y	10/19/2017 15:30	John Doe
	VG	Jane Doe	Airport Admin	email@airport.com		Y	Y	Y	05/10/2017 04:02	Jane Doe
	VG	John Doe	Airport Admin	email@airport.com		Y	Y	Y	10/16/2017 14:11	
	VG	Jane Doe	Airport Admin	email@airport.com	Y	Y	Y	Y	06/01/2015 22:18	Jane Doe
	VG	John Doe	Airport Admin	email@airport.com		Y	Y	Y	06/01/2015 22:17	John Doe
	VG	Jane Doe	Airport Admin	email@airport.com		Y	Y	Y	06/01/2015 21:44	Jane Doe
	VG	John Doe	Airport Admin	email@airport.com		Y	Y	Y	04/21/2017 18:07	John Doe
C	VG	Jane Doe	Airport Admin	email@airport.com		Y	Y	Y	06/01/2015 22:33	
C	VG	John Doe	Airport Admin	email@airport.com		Y	Y	Y	06/01/2015 22:32	John Doe
C	VG	Jane Doe	Airport Admin	email@airport.com		Y	Y	Y	06/01/2015 22:22	
C	VG	John Doe	Airport Admin	email@airport.com		Y	Y	Y	06/01/2015 21:35	John Doe
C	VG	Jane Doe	Airport Admin	email@airport.com		Y	Y	Y	06/01/2015 19:55	Jane Doe
C	VG	John Doe	Airport Admin	email@airport.com		Y	Y	Y	06/01/2015 22:17	John Doe
C	VG	Jane Doe	Airport Admin	email@airport.com		Y	Y	Y	06/01/2015 22:24	Jane Doe
-	100	1				× .			0010410045 00-40	D
	Recipi	ent Information, Fields ma	irked * are mandatory.					Rows: 50	Page: 1 <u>Go</u> Page	1 of 4 😕
	OFax	c*	O Phone	*	○ EMail*					
	To *		Company	1	Location*	MCI-Kar	sas City Intl	~		

Figure 20: NOTAM Distribution: Automatically Notify

When populating the NOTAM Distribution list the Administrator has the option to select "Automatically Notify" for each recipient. This will ensure that each recipient is sent an email or fax once the NOTAM has been issued or cancelled.

If the recipient does not want to be automatically notified each time a NOTAM is submitted or cancelled, **uncheck** the "Automatically Notify" box when entering the recipient's information. The information for all third parties that do not automatically receive the NOTAMs will be stored in a list and will be available in the NOTAM Details Pane of each NOTAM.

Page 18 NOTAM Manager User's Guide, NM R3.0 Version 3.0, June 30, 2021

🖀 New 🛛 🎬 Cancel 🖹 Replac	ce 📄 Copy	📝 Edit 🗍 Delete 🖉 Erro	r Check 📱 Save 🗐 Char	nge Log 🏻 🎱 Submit	-		Search	X	٩
Filters	NOTAM Sur	nmary				Rows: 50	Page: 1	Go Page 1 of 1	
	Feature	Condition		Nu	umber Start Date U				
Airports	Aerodrome	M54 AD AP CLSD 1907172102-1907	7181900		07/022 07/17/20			ctive 🛈	
M54-Lebanon Muni 🔻	Taxiway	M54 TWY A1 BTN TERMINAL APN	AND TWY A CLSD 19071720	57-1907270100	07/021 07/17/20	19 2057 07/27/2		ctive	
	NOTAM Status:	( Reference ID: 52701973) Closure ACTIVE	1	the Notify NOTAM D	OTAM has list will ap etails pane e in the box	pear in th . Commer	e its ed.	revious Next	3
Error Cancelling	Notify								
Expired	Organization	Name	Phone/Email		Act	ion			
Activation Faxed		Test	1234567891						
Cancellation Faxed In Queue			Mark as Coordinated			Save			
	Domestic: !BN/	07/021 M54 TWY A1 BTN TERMINA	L APN AND TWY A CLSD 19	07172057-1907270100					
	ICAO Format			Plain Text					
		Q) ZME/QMXLC/IV/NBO/A/000/99/36 007270100 E) TWY A1 BTN TERMINAI		NOTAM Number: 07 Effective Time Frame Beginning: W Ending: Sa Affected Areas	e /ednesday, July 17, 201 aturday, July 27, 2019 0 1 (between TERMINAL	100 (UTC)			
	Created by Amy H	(ynard, (Tel: 8163292550; Fax: ; Radio:	)						
	Keyword-All, All	2 Records			Connecte	d 🖲 I Rows: 50	Page: 1	Go Page 1 of 1	

#### Figure 21: NOTAM Distribution: Automatically Notify

Figure 22: Closure/Restriction NOTAMs

NOTAM Manager | Feature Manager | Reports | User Administration Closure/Restriction NOTAMs My Profile | Preferences | Feedback | Help | Logout

e. *Closure/Restriction NOTAMs* tab (*only available to NOTAM Manager Administrator Roles*) – Used to manage Closure/Restriction Notice Diagrams (CNDs).

If you are an administrator for multiple airports, you will see a screen listing all of the available airports.

ort Closure/Restriction NOTAM Diagram	NOTAM Manager	NOTAM Search
FNS / NOTAM Manager / Airport Closure/Restriction NOTAMs		
Airport Closure/Restriction NOTAMs		
CND MANAGER  • BWI- Baltimore/Washington Intl Thurgood Marshall • CVG - Clinicinalit/Northern Kentucky Intl • DEN - Derver Intl • Manage • FD - Ellington • Manage • FAI - Fairtanks Intl • Manage • FAI - Fairtanks Intl • Manage • FAI - Fairtanks Intl • Manage • FAI - Saintgen Duites Intl • Manage • LAX - Los Angeles Intl • Manage • LAX - Los Angeles Intl • Manage • CHO - Lake Hood • Manage • STI - St Louis Lameter Intl • Manage • STI - Stu-Stu Starter Intl • Manage • StI - Stu Starter Intl • Manage • StI - Stu-Starter Intl • Manage		
Automated CNDs The following airports have automated CNDs that show existing construction related activities: CVG - CINCINNATINORTHERN KENTUCKY INTL		

Page 19 NOTAM Manager User's Guide, NM R3.0 Version 3.0, June 30, 2021



Select the desired airport, and click Manage. This will generate a window that allows you to download a copy of the PDF, change the Map Scale, Map Center, and PDF Layout orientation. There are also three options for the NOTAM Search CND URL setting:

- 1. "Auto-Generated with configurations below" will cause CNDs to be autogenerated by the system and a link to the automated CND to be published in NOTAM Search. Do not use this setting until you have been trained and authorized to do so.
- "Manual" is the default setting for FNS Release 2.18, which links NOTAM Search to a manually-generated CND created by the Airport Construction Advisory Council (ACAC), when applicable. Note that the manual CND is a Construction Notice Diagram, not a Closure/Restriction Notice Diagram.
   "Manual" should no longer be used after your airport has been trained and authorized to use automated CNDs.
- 3. "Off" will deactivate CND links in NOTAM Search entirely. This is only for use by airports that have been trained and authorized to use automated CNDs.

**WARNING:** Do not change the CND URL setting until you have been trained and authorized to use CNDs in NOTAM Manager.

**NOTE:** Remember to hit "Save" after changing the Map Scale, Map Center, or PDF Layout orientation.

#### **Figure 23: My Profile**

NOTAM Manager | Feature Manager | Reports | User Administration | Closure/Restriction NOTAMs My Profile Preferences | Feedback | Help | Logout

f. *My Profile* tab – Used to set up the User's profile, which is attached to any actions that the User performs. (The grayed out boxes can only be changed by the programmers).

			oke.ctr.beets@faa.	gov I IP Address: XXX.)	XX.XXX.XX	l <u>Change Pas</u>	sword	
All fields marked (								
Job Title*	Training	g Specialist	Organization*	AJV-24				
First Name*	Brooke		Last Name*	Beets				
Rank			Email*	brooke.ctr.beets@	faa.gov	]		
Phone Number*	8163292550		Fax			Radio		MHz
Street 1*	901 Locust		Street 2					
City*	Kansas City		State*	MISSOURI		Zip Code*	64106	
Assign Locations:	*	5W4, HNL, D72, F	JNU, ICT, BUR, GPI, J BPT, MSN, MKE, OMA EB_ONZ_GRB_CID_E	, ONT, LAN	, TPA, LAX,	* (E) *		
						Close	Save	e
hange Passwor								

Used to update the following fields:

- (a) Job title
- (b) Organization
- (c) First and Last Name
- (d) Phone number and Fax Number
- (e) Work Address
- (f) Add location(s) for NOTAM issuance

### Figure 24: Change Password

Change Password	
A password must have:	
8 Characters or more	
At least one Letter	
At least one Number	
At least one special character (e.g., !@#\$%^&*)	
Both passwords typed below must match	
New Password *	
Retype New Password *	
	Reset Submit

To Change Password:

- (a) User enters new password twice.
- (b) Password must be 8 characters or longer; must contain one letter, one number, and one special character (e.g.!@#\$ %^&\*).
- (c) Click Submit.

Page 21 NOTAM Manager User's Guide, NM R3.0 Version 3.0, June 30, 2021

#### **Figure 25: Preferences**

NOTAM Manager | Feature Manager | Reports | User Administration | Closure/Restriction NOTAMs | My Profile Preferences Feedback | Help | Logout

g. *Preferences* Tab – When selected, Preferences Pane will appear.

Preferences	
<ul> <li>Show Map</li> <li>Display NOTAMs Cancelled or Expired within the past</li> <li>Display the Alert icon when the NOTAM expires within</li> <li>Set default Location: MCI-Kansas City Intl</li> <li>Undock Translation window by default</li> <li>Collapse Filters</li> </ul>	
	· · · · · · · · · · · · · · · · · · ·

- (1) Show Map Displays an airport diagram and highlights in red, the surface (aerodrome, runway, taxiway, etc.) that User selects to issue a NOTAM for.
- (2) Display NOTAMs Cancelled/Expired User may select the number of days by which cancelled or expired NOTAMs will be displayed in the NOTAM Summary Pane. For example, if the User chooses to view a NOTAM that was cancelled 10 days ago and the User is not currently viewing any cancelled NOTAMs, the User can change this setting to a number greater than 10 and the cancelled NOTAM will then be displayed. Cancelled/Expired NOTAMs may be displayed up to a maximum of 30 days.
- (3) Display the Alert icon An alert icon will display in the NOTAM Summary Pane for NOTAMs expiring within 2-168 hours.
- (4) Set Default Location If responsible for issuing NOTAMs on multiple airfields, you may select which airfield will display when logging into NOTAM Manager.
- (5) Undock Translation Window When creating a New NOTAM a translator window displays on the right hand side. If this box is **unchecked** the translator window can be moved around the page (See Figure 30: NOTAM Editor Pane).

**NOTE:** Pagination is now set on the Summary Pane page. Maximum of 100 NOTAMs per page.

#### **Figure 26: Feedback**

NOTAM Manager | Feature Manager | Reports | User Administration | Closure/Restriction NOTAMs | My Profile | Preferences | Feedback | Help | Logout

h. *Feedback* – suggestions or concerns about the NOTAM Manager application can be submitted to the programming/development and deployment/training team. The feedback is reviewed and a response is forwarded to the user via telephone or email.

Feedback				
All fields marke	l (*) are required.			
Feedback*				
				1
			Close	Submit

## Figure 27: Help

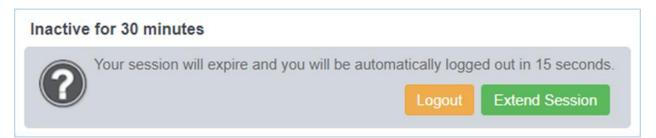
NOTAM Manager | Feature Manager | Reports | User Administration | Closure/Restriction NOTAMs | My Profile | Preferences | Feedback Help Logout

i. *Help* Tab– When selected, this Online User's Manual will be displayed.

#### Figure 28: Logout

NOTAM Manager | Feature Manager | Reports | User Administration | Closure/Restriction NOTAMs | My Profile | Preferences | Feedback | Help | Logout

j. *Logout* Tab – Select *Logout* of the Application after the User's work has been completed. This should be done each time the User leaves assigned work area to ensure that no one else enters a NOTAM using their Profile. After 30 minutes of idle time, the system will automatically log off. Before logging the User off, the system will generate a 60 second warning. To extend the session, select "Extend Session", or select "Logout" to end the session.



Page 23 NOTAM Manager User's Guide, NM R3.0 Version 3.0, June 30, 2021

## CHAPTER 4: ACTION TOOLBAR

#### **Figure 29: Action Toolbar**

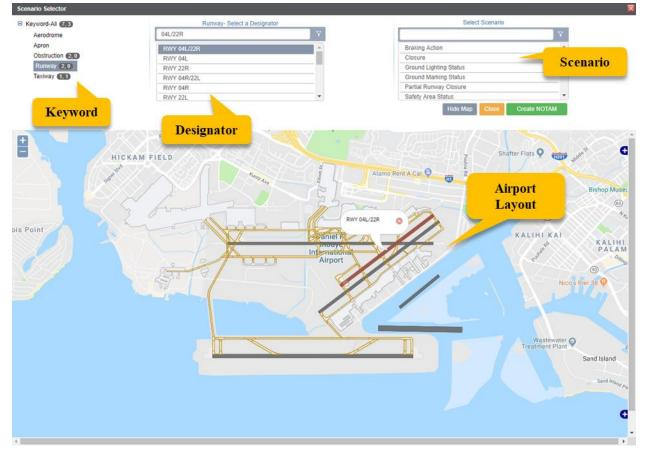
🔮 New 🛛 🎱 Cancel 🖨 Replace 📄 Copy 👘 Edit 👘 Delete 🙋 Error Check 🖷 Save 🗐 Change Log 🖓 Submit 🧼 🥹 Search 🗙 🔍

#### 1. Action Toolbar

The Action Toolbar is located above the NOTAM Summary and Airport Pane(s). The tabs are horizontally placed across the pane and their background is a dark grey.

The action tabs are presented in groups that are separated by a pipe (|). The groupings are based on the status of the NOTAM to which the action tab applies (i.e. published or draft NOTAMs).

The *New* action tab can be used to create a new NOTAM. The *New* tab is located on the far left side of the Action Toolbar. To begin creating a new NOTAM, click the *New* tab. The resulting pop-up window, called the Options Screen, contains three columns and displays the Airport Layout below the three columns (Show Map: previously checked in Preferences).



**Figure 30: Options Screen** 

Page 24 NOTAM Manager User's Guide, NM R3.0 Version 3.0, June 30, 2021 The three columns allow selection of the Keyword, Designator, and Scenario of the NOTAM the User is creating.

Once the User has selected a Keyword, Designator, and Scenario, User selects *Create NOTAM*. This will open the NOTAM Editor Pane. Populate the necessary NOTAM information in the fields provided. The window on the right (translation window) will display the NOTAM the User is creating as the information is entered. The translation window allows the User to display the NOTAM in three formats: Domestic (FAA legacy), ICAO, and Plain Language. The current selected format is highlighted in grey.

Filters by clicking	e NOTAM scenario the drop down menu	2 Error Check 🛱 Save		e displayed on a map
HNL-Daniel K Inouye Intl	NOTAM Editor - Scenario: Closure	•		Lat, Long Lookup 🗹 🔀 🕅
<ul> <li>Keyword-All (2,3) Aerodrome Apron Obstruction (2) Purpuer (2)</li> <li>The drop dor options in the Properties table change dependent on the NOTA</li> </ul>	e Runway (Optional) (Field will dingSelect Value	Permane	Select the roperties, Prior Permission, or Comments tab	Domestic ICAO Plain Text HNR. XXXXXXXX HNL RWY 04L22R CLSD Undock Translation Window
being built	Is (Runway Closed For) (Fiel Operations: Aircraft Weight Ovr: Aircraft Wingspan Greater Than: Tail Height Greater Than: Tail Height Greater Than: Aircraft Speed: Reset Add Restrictors (Runway Closed For) Keyword-Al, All	ids Marked * are required) Aircraft Type: Micraft Weight Biw: Aircraft Wingspan Less Than: ft Tail Height Less Than: KTS	t b b ft ft Delete No Records	Connected @ 1 Rows: 50 Page: 1 So Page 1 of 1

Figure 30: NOTAM Editor Pane

**NOTE:** The fields provided in the NOTAM Editor Pane will vary based on the scenario selected. Scenario allows the User to create a NOTAM more efficiently by limiting the data entry fields to only those relevant to that particular NOTAM event.

**NOTE:** When a keyword in the options screen is selected, NOTAM Manager automatically populates with specific features associated with the selected keyword.

### 2. The Cancel, Replace, and Copy tabs

The *Cancel, Replace,* and *Copy* tabs apply only to published (Active, Expired, or Cancelled) NOTAMs.

a. The *Cancel* action tab is used to cancel an existing active NOTAM. To cancel an active NOTAM, select the appropriate active NOTAM in the NOTAM summary and select Cancel. The resulting pop-up *Confirmation* Pane asks the User to confirm the cancellation and as an option, to enter a reason. To proceed with the cancellation of the selected NOTAM, click the *Cancel NOTAM* tab. To discontinue the cancellation, click the *Close* tab.

## **NOTE:** If NOTAM is in "Activation in Progress" status, it cannot be cancelled.

- b. The *Replace* action tab is used to replace an existing NOTAM by cancelling a NOTAM and creating a new one in its place with a new NOTAM number, all in one step. The *Replace* tab is used to replace only active NOTAMs. To replace a NOTAM, select an active NOTAM in the NOTAM Summary. Click the *Replace* tab. The resulting pop-up *Confirmation* Pane allows the User to continue with the replacement or return to the NOTAM Summary. To replace the NOTAM, click the *Proceed* tab. To return to the NOTAM Summary without replacing the NOTAM, click the *Close* tab.
- c. The *Copy* action tab is used to create a new NOTAM from an active, cancelled or, expired NOTAM. To copy a NOTAM, select the NOTAM in the NOTAM Summary and click the *Copy* tab. This creates a copy of the NOTAM that can be modified, discarded, saved, checked for errors, or submitted to the USNS. To return to the NOTAM Summary without action, click the red X in the upper right hand corner.

#### 3. The Edit, Delete, Error Check, Save and Submit tabs

- a. The *Edit* action tab is used to edit a Draft or In Queue NOTAM. To edit a Draft or In Queue NOTAM, select the NOTAM from the NOTAM Summary, click *Edit* and make the desired changes.
- b. The *Delete* action tab can only be used to delete a draft NOTAM. To delete a NOTAM draft, select the draft in the NOTAM Summary and click the Edit tab. Select Delete and a confirmation window will appear. Select Delete to continue or cancel to allow for additional edits.
- c. The *Error Check* tab reviews the draft or New NOTAM for errors against established business rules. For example, the *Error Check* function not only checks the start and end time, but all required pieces of the NOTAM most importantly status. A NOTAM is automatically sent through error check before submitting to the USNS. To check a draft for errors, first open the draft then click the Edit tab. Once the *NOTAM Editor* window opens, click the *Error Check* tab. If the draft is free of errors in logic, a *Confirmation*

Page 26 NOTAM Manager User's Guide, NM R3.0 Version 3.0, June 30, 2021 Pane will pop-up saying, "No Errors found!" To return to the *NOTAM Editor*, click the *Close* tab. The NOTAM remains draft until "Submit" is selected.

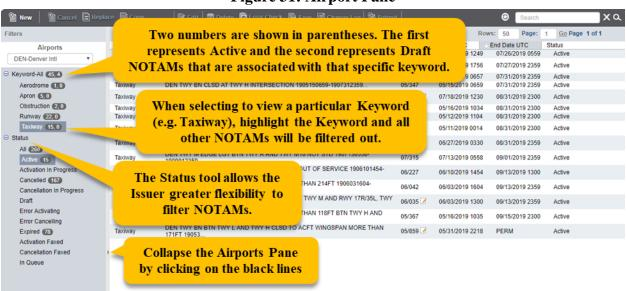
**NOTE:** NOTAM will not be accepted into the Federal NOTAM System until errors are corrected.

- d. The *Save* tab works for new NOTAMs that are in the process of being built. Once Save is selected the NOTAM will be saved as a Draft.
- e. *Change Log* allows the user to view all actions that have taken place concerning a particular NOTAM. By selecting a NOTAM in the Summary Pane and clicking the *Change Log* tab, an information box will display changes including date, time, what activity took place and who initiated the action and any comments created for that NOTAM. The *Change Log* tab can be utilized to view changes for all NOTAMs.
- f. Submit action tab is used to submit NOTAMs to the USNS for activation. The tab is available and works when the NOTAM Editor is open. The Submit tab also performs the same error checking as the Error Check tab before allowing for submission of the NOTAM. A Confirmation window allows the User to continue with submission and activation or to return to the NOTAM Editor. To return to the NOTAM Editor, click the No tab. To continue with submission and activation click the Yes tab. A second Confirmation pop-up will appear with the resulting NOTAM and contact information for the NOTAM Issuer.
- g. *Page* displays the number of pages of NOTAMS that are available. When there is more than one page of NOTAMs, arrow heads are used to page forward or back.
- h. *Refresh* action tab refreshes a NOTAM Summary Pane.
- i. *Search* allows the user to perform a free text search of the NOTAM Summary Pane for a particular keyword, NOTAM number, scenario etc.

## CHAPTER 5: AIRPORT PANE

### 1. Airport Pane

The Airport Pane is located on the left side of the NOTAM Manager window.



#### Figure 31: Airport Pane

#### 2. Airport selection

The Airport Pane allows the User to choose the selected airport and sort NOTAMs in the NOTAM Summary Pane.

The only airports that are provided as choices are those for which the User has official NOTAM Issuer responsibilities. The Airport Pane can also be used to filter the NOTAMs in the NOTAM Summary by keyword. If a particular Keyword is selected, the NOTAM Summary Pane will display only those NOTAMs with that particular Keyword (i.e. Runway NOTAMs), making it easier to find a specific NOTAM. The user can also sort the NOTAMs by Status (i.e. Active or Cancelled).

#### 3. Contents

Each Keyword is followed by two numbers separated by a ",". The number to the left of the "," (comma) is the number of active NOTAMs for that keyword at the selected airport. The **bold** number on right of the "," (comma) is the number of draft NOTAMs for that keyword at the selected airport.

Page 28 NOTAM Manager User's Guide, NM R3.0 Version 3.0, June 30, 2021

### 4. Using Airport Pane

Users with NOTAM Issuer rights to multiple airports may change the airport for which NOTAMs are displayed by selecting the desired airport from the drop down list.

To hide the Airport Pane, click the bars on the divider between the Airport Pane and the NOTAM Summary in the middle of the page (ll). This will collapse the Airport Pane on the left side of the screen. To unhide the Airport Pane, click the bars on the left again.

The Airport Pane is expanded by default to show all available keywords for the selected airport. To decrease detail on the Airport Pane (i.e., hide all the keywords), click on the "minus" sign next to the word Keyword or Status. To show the keywords again, click the "plus" sign next to the word Keyword or Status.

## 5. NOTAM Status Tool

(The Status of a NOTAM will be displayed in both the Airport Pane and the NOTAM Summary Pane)

The *Status* column indicates the current state of a NOTAM and its relationship to the USNS. The list below describes possible entries in the Status column. This feature gives the User greater flexibility in filtering NOTAMs.

- "ALL" indicates the total number of NOTAMs.
- "Active" status indicates a NOTAM is currently in effect in the USNS.
- "Activation in Progress" status indicates a NOTAM is in the queue to be activated by FSS. This will occur only for Free Form NOTAMs.
- "Cancelled" status indicates a NOTAM has been manually de-activated or removed from the USNS prior to its end time by a NOTAM Issuer.
- "Cancellation in Progress" status indicates a NOTAM is in the queue to be cancelled by the FSS. This will occur only for Free Form NOTAMs.
- "Draft" status indicates a NOTAM has been created but has not yet been submitted to the USNS for activation.
- "Error Activating" status indicates there was an error generated by the USNS or FSS when the NOTAM was submitted. The User must correct the error and submit the NOTAM again.
- "Error Cancelling" status indicates there was an error generated by the USNS or FSS when the NOTAM was cancelled. The User must cancel the NOTAM again.
- "Expired" status indicates a NOTAM that was active until its end time, at which time the NOTAM was automatically deactivated both by the NOTAM Manager Application and by the USNS.

• "In Queue" status indicates NOTAM has been submitted with a start time beyond 7 days, and the NOTAM has been put in Queue, requiring manual submission when start time is within 7 days.

**NOTE:** For Alaska only for Free Form NOTAMs:

- "Activation in Progress" status indicates a NOTAM is in the queue to be faxed to an Alaskan FSS.
- "Activation Faxed" status indicates a fax was delivered to an Alaskan FSS requesting submission of a NOTAM to USNS.
- "Cancellation in Progress" status indicates a NOTAM is in the queue to be faxed to an Alaska FSS.
- "Cancellation Faxed" status indicates a fax was delivered to an Alaskan FSS requesting cancellation of a NOTAM.

**NOTE:** CNDs will always have a status of "Active" – the CND is generated ondemand, and expired or cancelled CNDs are not archived in the NOTAM Summary pane.

## CHAPTER 6: NOTAM SUMMARY PANE

## 1. Purpose

The NOTAM Summary serves two functions:

- As a managing tool, it provides a status of Active, Draft, Cancelled, and Expired NOTAMs on which the User can take action.
- As a navigation tool, allowing the User to open a NOTAM to view details, or to find a NOTAM by using the sorting function.

	Federal Aviation Administration	Action	Toolbar	Administra	ative Toolb	ar		Searc	h Box	nager 43 UTC
Airports       Feature       Condition       Viewable NOTAM rows       End Date UTC       Status         Ctr/Annass City Intl       Ctr	New 🍐 🖀 Cancel 🖹 Repl	ace 📄 Copy	📔 Edit 🛛 🔟 Delete 🏾 🖡		nanite roll El anom			Search		×
Autyports         Active           CICL-Karnase City Intl         On Airport. see Closure/Restriction Grap         View able INOTADI Tows         Active           Cicl-Karnase City Intl         Taxiway         MCI TVY CS BTN RWY 09/27 AND TWY C         N/A         04/29/2016 1148         Active           Aerodrome         Construction on Airport. see Closure/Restriction Grap         View able Construction on RAPHic.         N/A         04/29/2016 1148         Active           Aerodrome         Construction on RAPHic.         N/A         04/29/2016 1148         PERM         Active           Apron         Taxiway         MCI TWY C C HANGED TO TWY C3 2101122255-PERM.         01/172         01/12/2021 2255         PERM         Active         Image: Construction Raphics           Taxiway         MCI TWY C5 BTN TWY C AND TWY C LSD 2101122257-PERM.         01/175         01/12/2021 2255         PERM         Active         Image: Construction Raphics         01/175	'S	NOTAM S	ummary				Rov	vs: 50 Page:	1 Go Page	1 of 1
ICLHGamess City Inti         ICLM Construction of Amport visual constructing visual constructing visual construction of Ampo	Airports			View	vabla NOT	M ros	WC	End Date UTC	Status	
Isovary         Mich IWY CS BIN RWY 09/27 AND IWY C Pattern Status         Concernent Status         Concernent Status         Concernent Status         PERM         Active ©           Aerodrome         Aerodrome         Construction ON AIRPORT - SEE construction GRAPHIC         N/A         04/29/2016 1148         PERM         Active ©           Apron         Taxiway         MCI TWY LC LSD TO ACFT WINGSPAN MORE THAN 118FT 1906181438-PERM         01/172 //2         01/12/2021 2255         PERM         Active ©           Apron         Taxiway         MCI TWY C C HANGED TO TWY C5 2101122255-PERM         01/172 //2         01/12/2021 2255         PERM         Active ©           Burnway         MCI TWY C5 BTN TWY C ADD TWY D CLIDD 011122257-PERM         01/173 //2         01/12/2021 2255         PERM         Active ©           Taxiway         MCI TWY C3 CHANGED TO TWY C4 2101122257-PERM         01/173 //2         01/12/2021 2255         PERM         Active @           Taxiway         MCI TWY C3 CHANGED TO TWY C4 2101122257-PERM         01/173 //2         01/12/2021 2255         PERM         Active @           All TD         Taxiway         MCI TWY C3 CHANGED TO TWY C4 2101122252.00         04/162         04/26/2021 1300         11/25/2022 2200         Active @           All TD         Taxiway         MCI TWY L BTN TWY AAND TXLL1 CLSD 2104191302-220531230		CND 📶		arcaon orup	vable NOTA	ANI IO				
Taxiway         MCI TWY L CLSD TO ACFT WINGSPAN MORE THAN 118FT 1906181438-PERM         06/149 2         06/149 2         06/149 2         PERM         Active           Aerodrome         Taxiway         MCI TWY C2 CHANGED TO TWY C3 2101122254-PERM         01/172 2         01/12/2021 2254         PERM         Active         0           Obstruction         Taxiway         MCI TWY C3 CHANGED TO TWY C5 2101122255-PERM         01/172 2         01/12/2021 2255         PERM         Active         0           Runway         MCI TWY C3 CHANGED TO TWY C4 2101122255-PERM         01/173 2         01/12/2021 2255         PERM         Active         0           Runway         MCI TWY C3 CHANGED TO TWY C4 2101122255-PERM         01/173 2         01/12/2021 2255         PERM         Active         0           Taxiway         MCI TWY C3 CHANGED TO TWY C4 2101122255-PERM         01/173 2         01/12/2021 2255         PERM         Active         0           Taxiway         MCI TWY C3 CHANGED TO TWY C4 2101122252-PERM         04/162         04/26/2021 1300         11/25/2022 2200         Active           All CD         Taxiway         MCI TWY L B NT WY CAND TXL L1 CLSD 2104191302-2205312300EST         04/150         04/192/201 1302         3200EST         Active           Active CD         Taxiway         MCI TWY A16 HLDG PSN SI	•							PERM		
Aerodrome         Taxiway         MCI TWY C2 CHANGED TO TWY C3 2101122254-PERM         01/172         01/172         01/1220212254         PERM         Active           Apron         Taxiway         MCI TWY C4 CHANGED TO TWY C5 2101122255-PERM         01/172         01/1220212255         PERM         Active         0           Obstruction         Taxiway         MCI TWY C3 CHANGED TO TWY C SU10122255-PERM         01/173         01/1220212255         PERM         Active         0           Runway         MCI TWY C3 CHANGED TO TWY C JUD122255-PERM         01/173         01/1220212255         PERM         Active         0           Runway         MCI TWY C3 CHANGED TO TWY C JUD122257-PERM         01/173         01/1220212255         PERM         Active         0           Runway         MCI NAV ILS RWY 01L UIS 2104261300-2211252200         04/162         04/26/20211300         11/25/2022 2200         Active           Attrast         Runway         MCI TWY AD DTXL L1 CLSD 2104191303-2205312300EST         04/161         04/19/20211300         11/25/2022 2200         Active           Activation In Progress         Taxiway         MCI TWY AD ND TWY AG CLSD 2104211302-2205312300EST         04/149         04/19/20211300         21/31/2021         Active           Cancellation In Progress         Taxiway         MCI T	eyword-All (19, 0)									
Apron         Taxiway         MCI TWY C2 CHANGED TO TWY C3 210122255-PERM         01/172	Aerodrome	Taxiway	MCI TWY L CLSD TO ACFT V	INGSPAN MORE THAN 118FT 1	906181438-PERM				Active 🖲	
Taxiway         MCI TWY G4 CHANGED TO TWY C5 2101122255-PERM         01/173 2 </td <td></td> <td>Taxiway</td> <td>MCI TWY C2 CHANGED TO 1</td> <td>WY C3 2101122254-PERM</td> <td></td> <td>01/172 🗹</td> <td>01/12/2021 2254</td> <td>PERM</td> <td>Active 0</td> <td></td>		Taxiway	MCI TWY C2 CHANGED TO 1	WY C3 2101122254-PERM		01/172 🗹	01/12/2021 2254	PERM	Active 0	
Runway         Taxiway         MCI TWY CS HIN TWY CAND TWY D CLSD 210122257-FERM         01/175 / L         01/1220212257         PERM         Active         Image: Constraint of the constraint		Taxiway	MCI TWY C4 CHANGED TO 1	WY C5 2101122255-PERM		01/174 🗹	01/12/2021 2255	PERM	Active 🖲	
Tax/way         MCH IVY V3 CHARGED TO IVY C4 21012223-PERM         01/13 I/2         01/12/2/21 2325         PERM         Active         Intels/           atus         Rumway         MCI NAV ILS RWY 011 US 2104251300-2211252200         04/161         04/26/2021 1300         11/25/2022 2200         Active           Active III         Taxiway         MCI TWY L BTN TWY A AND TXL L1 CLSD 2104191303-2205312300EST         04/150         04/19/2021 1302         200EST         Active           Cancelled         Taxiway         MCI TWY B BTN TWY D AND TWY A6 CLSD 2104191302-2205312300EST         04/149         04/19/2021 1302         200EST         Active           Cancellation In Progress         Taxiway         MCI TWY A1 0HLDG PSN SIGN LGT U/S 2105111604-2112312300EST         05/037         05/11/2021 1604         12/31/2021         Active           Cancellation In Progress         Rumway         MCI TWY A1 CLSD 2104271204-211302300EST         04/184         04/26/2021 1300         11/30/2021         Active <t< td=""><td></td><td>Taxiway</td><td>MCI TWY C5 BTN TWY C AN</td><td>0 TWY D CLSD 2101122257-PEF</td><td>RM</td><td>01/175 📝</td><td>01/12/2021 2257</td><td>PERM</td><td>Active 🖲</td><td></td></t<>		Taxiway	MCI TWY C5 BTN TWY C AN	0 TWY D CLSD 2101122257-PEF	RM	01/175 📝	01/12/2021 2257	PERM	Active 🖲	
Autor       Out Not IS RVY 19R UIS 2102212000       Out 101       Out 2022211300       T12252022       Out 101         All (1)       Taxiway       MCI TWY L BTN TWY A AND TXL L1 CLSD 2104191303-2205312300EST       Out 161       Out 2022211300       Of 3012022       Active         Active (1)       Taxiway       MCI TWY L BTN TWY A AND TXL L1 CLSD 2104191303-2205312300EST       Out 192       Out 1920211302       200EST       Active         Active (1)       Taxiway       MCI TWY B BTN TWY D AND TWY A6 CLSD 2104191302-2205312300EST       Out 192       Out 1920211302       200EST       Active         Cancellad       Taxiway       MCI TWY A10 HLDG PSN SIGN LGT U/S 2105111604-2112312300EST       O5/037       O5/11/2021 1604       2300EST       Active         Cancellad       Taxiway       MCI TWY A10 HLDG PSN SIGN LGT U/S 2105111604-2112312300EST       O4/194       O4/26/2021 1300       11/30/2021       Active         Cancellad       Taxiway       MCI TWY A1 CLSD 2104261300-2111302300EST       O4/194       O4/26/2021 1300       11/30/2021       Active         Error Activating       Taxiway       MCI TWY A1 CLSD 2104271204-211302300EST       O4/191       O4/192       04/27/2021 1301       11/30/2021       Active         Error Cancelling       Taxiway       MCI TWY A1 SEC PAINTED DIRECTIONAL SIGN FOR RWY 01L/19R NOT ST		Taxiway	MCI TWY C3 CHANGED TO 1	WY C4 2101122255-PERM		01/173 📝	01/12/2021 2255	PERM	Active 🖲	
All The Active Textway       MCI TWY L BTN TWY AAND TXL L1 CLSD 2104191303-2205312300EST       04/150       04/19/2021 1303       05/31/2022 200EST       Active         Active Textway       MCI TWY B BTN TWY D AND TWY A6 CLSD 2104191302-2205312300EST       04/149       04/19/2021 1302       05/31/2022 200EST       Active         Activation In Progress       Taxiway       MCI TWY A10 HLDG PSN SIGN LGT U/S 2105111604-2112312300EST       05/037       05/11/2021 1604       12/31/2021 200EST       Active         Cancellation In Progress       Taxiway       MCI TWY A10 HLDG PSN SIGN LGT U/S 2105111604-2112312300EST       05/037       05/11/2021 1604       12/31/2021 200EST       Active         Cancellation In Progress       Taxiway       MCI TWY A10 HLDG PSN SIGN LGT U/S 2104261300-2111302300EST       04/184       04/26/2021 1300       11/30/2021 200EST       Active         Error Activating       Taxiway       MCI TWY A1 CLSD 2104271204-2111302300EST       04/191       04/27/2021 1204       11/30/2021 200       Active         Error Activating       Taxiway       MCI TWY A1 SC PAINTED DIRECTIONAL SIGN FOR RWY 01L/19R NOT STD       04/191       04/27/2021 1300       11/32/2021 2300       Active         Expired       Rumway       MCI RWY 01L AS 10/22/1300-2111252300       04/160       04/26/2021 1300       11/25/2021 2300       Active         Cancellation Fax	Taxiway 11.0	Runway	MCI NAV ILS RWY 01L U/S 2	04261300-2211252200		04/162	04/26/2021 1300	11/25/2022 2200	Active	
Alture (D)         Iaxway         MCI TWY E BIN TWY AAND XLET CESD 2104191302-2205312300ES1         04/150         04/150         04/1503         2300EST         Active           Active (D)         Taxiway         MCI TWY E BIN TWY AAND XLET CESD 2104191302-2205312300EST         04/150         04/150         04/150         04/150         2300EST         Active           Cancelled         Taxiway         MCI TWY A AND XLET CESD 2104191302-2205312300EST         04/149         04/1920211302         2500EST         Active           Cancellation In Progress         Taxiway         MCI TWY A10 HLDG PSN SIGN LGT U/S 2105111604-2112312300EST         05/037         05/11/2021 1604         2300EST         Active           Cancellation In Progress         Runway         MCI RWY 01/19R CLSD 2104261300-2111302300EST         04/194         04/26/2021 1300         11/30/2021         Active           Error Activating         Taxiway         MCI TWY A11 SFC PAINTED DIRECTIONAL SIGN FOR RWY 01/L19R NOT STD         04/192         04/27/2021 1300         11/25/2021 2300         Active           Expired         Runway         MCI RWY 01 ALS US 2104261300-2111252300         04/192         04/27/2021 1300         11/25/2021 2300         Active           Cancellation Faxed         Runway         MCI RWY 01 ALS US 2104261300-2111252300         04/192         04/25/2021 1300	atus	Runway	MCI NAV ILS RWY 19R U/S 2	104261300-2211252200		04/161	04/26/2021 1300	11/25/2022 2200	Active	
Activation in Progress         Taxiway         MCI TWY B BIN TWY D AND TWY A6 CLSD 2104191302-2205312300EST         04/149         04/14/20211302         2200EST         Active           Cancelled         Taxiway         MCI TWY A10 HLDG PSN SIGN LGT U/S 2105111604-2112312300EST         05/037         05/11/2021 1604         2200EST         Active           Cancelladion In Progress         Runway         MCI TWY A10 HLDG PSN SIGN LGT U/S 2105111604-2112312300EST         04/194         04/26/2021 1300         12/3/1/2021         Active           Draft         Taxiway         MCI TWY A1 CLSD 2104261300-2111302300EST         04/191         04/27/2021 1204         11/30/2021         Active           Error Activating         Taxiway         MCI TWY A11 SFC PAINTED DIRECTIONAL SIGN FOR WY 01L/19R NOT STD         04/192         04/27/2021 1300         11/25/2021 2300         Active           Expired         Runway         MCI RWY 01 LA SU S 2104261300-2111252300         04/192         04/27/2021 1300         11/25/2021 2300         Active           Activation Faxed         Runway         MCI RWY 19R PAPI U/S 2104261300-2111252300         04/158         04/26/2021 1300         11/25/2021 2300         Active           Cancellation Faxed         Runway         MCI RWY 19R PAPI U/S 2104261300-2111252300         04/158         04/26/2021 1300         11/25/2021 2300         Act	_	Taxiway	MCI TWY L BTN TWY A AND	TXL L1 CLSD 2104191303-22053	12300EST	04/150	04/19/2021 1303	2300EST	Active	
Cancellad         Iaxway         MCI IWY AT0 RLDG 'SN SIGN LGT U/S 2105111004-2112312300EST         05/037         05/13/20211004         2300EST         Active           Cancelladion In Progress Draft         Runway         MCI RWY 01/19R CLSD 2104261300-2111302300EST         04/184         04/26/20211300         11/30/2021         Active           Error Activating         Taxiway         MCI TWY A10 SLD 2104271204-2111302300EST         04/191         04/27/2021 1204         11/30/2021         Active           Error Activating         Taxiway         MCI TWY A11 SFC PAINTED DIRECTIONAL SIGN FOR RWY 01L/19R NOT STD         04/192         04/27/2021 1309         11/30/2021 2300         Active           Expired         Runway         MCI RWY 01L PAPI U/S 2104261300-2111252300         04/192         04/27/2021 1309         11/30/2021 2300         Active           Activation Faxed         Runway         MCI RWY 19R PAPI U/S 2104261300-2111252300         04/157         04/26/2021 1300         11/25/2021 2300         Active           Cancellation Faxed         Runway         MCI RWY 19R PAPI U/S 2104261300-2111252300         04/158         04/26/2021 1300         11/25/2021 2300         Active           MCI RWY 19R PAPI U/S 2104261300-2111252300         04/158         04/26/2021 1300         11/25/2021 2300         Active           MCI RWY 19R PAPI U/S 2104261300-	_	Taxiway	MCI TWY B BTN TWY D AND	TWY A6 CLSD 2104191302-220	5312300EST	04/149	04/19/2021 1302	2300EST	Active	
Draft         Full way         Micl RWY 01D19K CLSD 2104261300-2111302300ES1         04/184         04/28/20211300         2300EST         Active           Error Activating         Taxiway         Micl TWY A1 LSE D 2104271204-2111302300EST         04/191         04/27/20211204         2300EST         Active           Error Activating         Taxiway         Micl TWY A1 LSE D 2104271204-2111302300EST         04/191         04/27/20211204         2300EST         Active           Error Cancelling         Taxiway         Micl TWY A1 LSE D PAILINED DIRECTIONAL SIGN FOR RWY 01L/19R NOT STD         04/192         04/27/20211300         11/32/2021 2300         Active           Expired         Rumway         Micl RWY 01 LAB UIS 2104261300-2111252300         04/157         04/26/2021 1300         11/25/2021 2300         Active           Cancellation Faxed         In Queue         Micl RWY 19R PAPI UIS 2104261300-2111252300         04/158         04/26/2021 1300         11/25/2021 2300         Active           Micl RWY 19R PAPI UIS 2104261300-2111252300         04/158         04/26/2021 1300         11/25/2021 2300         Active           Micl RWY 19R PAPI UIS 2104261300-2111252300         04/158         04/26/2021 1300         11/25/2021 2300         Active           Micl RWY 19R PAPI UIS 2104261300-2111252300         04/158         04/26/2021 1300 <t< td=""><td></td><td>Taxiway</td><td>MCI TWY A10 HLDG PSN SIC</td><td>IN LGT U/S 2105111604-2112312</td><td>2300EST</td><td></td><td>05/11/2021 1604</td><td>2300EST</td><td></td><td></td></t<>		Taxiway	MCI TWY A10 HLDG PSN SIC	IN LGT U/S 2105111604-2112312	2300EST		05/11/2021 1604	2300EST		
Error Activating         Haxway         Micl TWY A11 SEC PAINTED DIRECTIONAL SIGN FOR RWY 01L/19R NOT STD         04/191         04/2/2/2/2/1/2/04         2300EST         Active           Error Cancelling         Taxiway         Micl TWY A11 SEC PAINTED DIRECTIONAL SIGN FOR RWY 01L/19R NOT STD         04/191         04/2/2/2/2/1/2/04         2300EST         Active           Error Cancelling         Taxiway         Micl RWY 101 EAPH U/S 2104261300-2111252300         04/191         04/2/2/2/2/1300         11/2/2/2/2/1300         Active           Cancellation Faxed         Rumway         Micl RWY 01L ALS U/S 2104261300-2111252300         04/150         04/2/8/2/2/1300         11/2/5/2/2/1 2/00         Active           Cancellation Faxed         Micl RWY 19R PAPI U/S 2104261300-2111252300         04/150         04/2/8/2/2/1 300         11/2/5/2/2/1 2/00         Active           Micl RWY 19R PAPI U/S 2104261300-2111252300         04/150         04/2/8/2/2/1 300         11/2/5/2/2/1 2/00         Active           Micl RWY 19R PAPI U/S 2104261300-2111252300         04/150         04/2/8/2/2/1 3/00         11/2/5/2/2/1 2/00         Active           Micl RWY 19R ALS U/S 2/104261300-2111252300         04/150         04/2/8/2/2/1 3/00         11/2/5/2/2/1 2/00         Active           Micl RWY 19R ALS U/S 2/104281300.2111252300         04/150         04/2/8/2/2/1 3/00         11/2/5/2/2								2300EST		
Cancellation Faxed         NCI RWY 91L APPL UIS 2104261300-2111252300         04/192 / 30         04/26/2021 1300         11/32/2021 2300         Active           Cancellation Faxed         Runway         MCI RWY 01L PAPL UIS 2104261300-2111252300         04/160         04/26/2021 1300         11/25/2021 2300         Active           Cancellation Faxed         MCI RWY 01L PAPL UIS 2104261300-2111252300         04/160         04/26/2021 1300         11/25/2021 2300         Active           MCI RWY 19R PAPL UIS 2104261300-2111252300         04/160         04/26/2021 1300         11/25/2021 2300         Active           MCI RWY 19R PAPL UIS 2104261300-2111252300         04/158         04/26/2021 1300         11/25/2021 2300         Active           MCI RWY 19R PAPL UIS 2104261300-2111252300         04/158         04/26/2021 1300         11/25/2021 2300         Active           MCI RWY 19R ALS UIS 2104261300-2111252300         04/159         04/26/2021 1300         11/25/2021 2300         Active           MCI RWY 19R ALS UIS 2104261300.2111252300         04/159         04/26/2021 1300         11/25/2021 2300         Active           MCI RWY 19R ALS UIS 2104261300.2111252300         04/159         04/26/2021 1300         11/25/2021 2300         Active	Error Activating	Taxiway	MCI TWY A1 CLSD 21042712	04-2111302300EST		04/191	04/27/2021 1204		Active	
Activation Faxed         Nummery         Micl NW 01 LALS UIS 2104261300-2111252300         04/15/1         04/26/20211300         11/25/20212300         Active           Cancellation Faxed         MCI RWY 19R PAPI UIS 2104261300-2111252300         04/15/6         04/26/20211300         11/25/20212300         Active           MCI RWY 19R PAPI UIS 2104261300-2111252300         04/15/6         04/26/20211300         11/25/20212300         Active           MCI RWY 19R PAPI UIS 2104261300-2111252300         04/15/6         04/26/20211300         11/25/20212300         Active           MCI RWY 19R ALS UIS 2104261300-2111252300         04/15/6         04/26/20211300         11/25/20212300         Active           MCI RWY 19R ALS UIS 2104261300-2111252300         04/15/6         04/26/20211300         11/25/20212300         Active           MCI RWY 19R ALS UIS 2104261300-2111252300         04/15/6         04/26/20211300         11/25/20212300         Active			210427133		01L/19R NOT STD					
Cancellation Faxed In Queue Airport NCI RWY 19R PAPI U/S 2104261300-2111252300 O4/158 04/26/2021 1300 11/25/2021 2300 Active NOT A M Summary Para										
In Queue Airport MCI RWY 19R ALS U/S 210 (2512) 210 211 200 211 200 Active		I Runway								
In Queue Airport	Cancellation Faxed									
		-	MCI KWY ISK ALS UIS 2		imary Pane		04/20/2021 1300	11/25/2021 2300	Active	

#### Figure 32: NOTAM Summary Pane

Page 31 NOTAM Manager User's Guide, NM R3.0 Version 3.0, June 30, 2021

## 2. Content

The *NOTAM Summary* lists the active, draft, cancelled, and expired NOTAM data for the selected airport in six columns, as well as the automated Closure/Restriction Notice Diagram (CND), if applicable. NOTAMs can be sorted by any one of the columns; the CND will always remain in the top row, regardless of sorting.

## 3. Column Headers

The column headers at the top of the NOTAM Summary are labels that explain the information in that column. The six columns are:

- Feature
- Condition
- Number
- Start Date UTC
- End Date UTC
- Status

The *Feature* column contains the keyword associated with the NOTAM, and is based on the keywords as defined in FAA Order Appendix 2. JO 7930.2S - Notices to Airmen (NOTAM).

The *Condition* column contains the NOTAM text in domestic format.

The *Number* column contains the NOTAM Number after being assigned by the USNS. This symbol is may appear following the NOTAM number indicating the NOTAM has been edited by a Third Party (See Figure 33).

The *Start Date UTC* column contains the effective date/time of the NOTAM (when it begins), and is listed in UTC time. This field may be blank for draft NOTAMs.

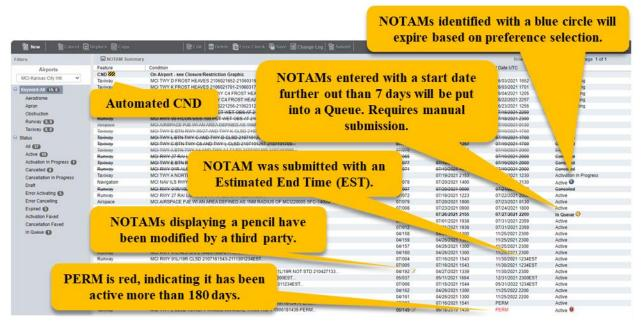
The *End Date UTC* column contains the expiration date/time of the NOTAM and is listed in UTC. This field may be blank for draft NOTAMs.

The *Status Column* (utilized by both the NOTAM Summary and the Airports Pane), indicates the current state of a NOTAM in the Summary and its relationship to the USNS.

- Active NOTAMs are displayed in normal text.
- The automated CND will be at the top with diagonal lines in the symbol  $\mathcal{M}$ .
- Draft NOTAMs are displayed in **bold** type.
- Cancelled NOTAMs are displayed with a horizontal line through the text.
- Expired NOTAMs are displayed in light gray text with a horizontal line through the text.

Page 32 NOTAM Manager User's Guide, NM R3.0 Version 3.0, June 30, 2021

- Free Form NOTAMs will have "Activation in Progress", "Activation Faxed", "Cancellation in Progress", or "Cancellation Faxed when there is intervention by the FSS.
- NOTAMs that will expire within 2-168 hours are displayed with a blue circle with an exclamation point ①. (NOTE: The circle will appear based on the hours you have set in your "Preferences" tab.)
- In Queue will appear indicating NOTAM start time is within 7 days and the NOTAM can be manually activated.
- NOTAMs submitted with an estimated time (EST) will display with EST immediately after the indicated end time. When the estimated time has lapsed the EST NOTAM will self-cancel.
- NOTAMs submitted with a Permanent End Time (PERM) will remain in the NOTAM summary pane indefinitely. After 112 days the word PERM will turn red remove the NOTAM from the Summary Pane it will need to be cancelled (NOTAM will not expire).



## Figure 33: NOTAM Alert Icons

This formatting helps the User analyze the overall status of NOTAMs at a glance. Also, alternating NOTAM entries are highlighted in blue to help guide the User across a single NOTAM line.

**NOTE:** The CND link in the Summary Pane will always generate an automated CND, even if the automated version is not what is published in NOTAM Search. The CND link will be available even if CND is set to "Off" or "Manual" in the Closure/Restriction NOTAMs tab.

**NOTE:** It is possible to have blank fields in the NOTAM Summary. Blank fields are most likely to be found in draft NOTAMs as drafts are not required to have start or end dates. Also, a NOTAM that has not been activated will not have a NOTAM Number. An active NOTAM will have an entry in each field.

# CHAPTER 7: HOW TO USE NOTAM SUMMARY PANE

## 1. Sorting to find NOTAMs in NOTAM Summary Pane

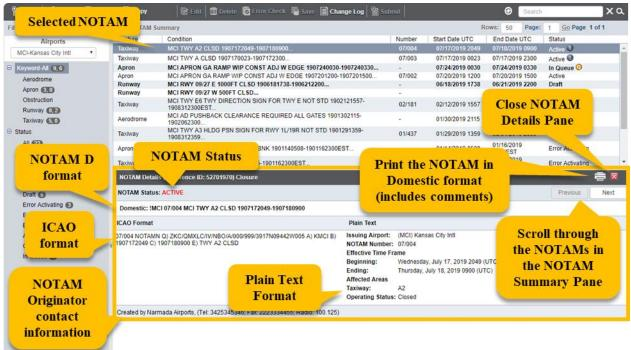
To sort the list of NOTAMs in the NOTAM Summary Pane, click on the column header and the application will sort by that column. The selected column header will turn blue and display an arrow indicating the direction the NOTAMs are sorted.

## 2. Opening the NOTAM Details Pane

To display a specific NOTAM on the NOTAM Details Pane, select the NOTAM of interest from the NOTAM Summary Pane.

Selecting the NOTAM will display additional details about the NOTAM based on that NOTAM's Status. Selecting an Active, Cancelled, or Expired NOTAM will open the NOTAM Details Pane. Selecting a draft NOTAM opens the NOTAM Editor Pane.

## 3. NOTAM Details Pane



## Figure 34: NOTAM Details Pane

The NOTAM Details Pane allows the User to view and print details of an Active, Cancelled, or Expired NOTAM.

Page 35 NOTAM Manager User's Guide, NM R3.0 Version 3.0, June 30, 2021

#### **NOTE:** The NOTAM Details Pane will not display for Draft NOTAMs.

#### 4. Contents

The NOTAM Details Pane shows the status of the NOTAM (i.e. Active, Cancelled, or Expired), as well as the text of the NOTAM in three different formats. These formats are:

- Domestic (FAA legacy) at the top of the NOTAM Details Pane.
- ICAO on the lower left side of the pane.
- Plain Language on the lower right side of the pane.

The bottom of the NOTAM Details Pane displays the name and contact information of the person who created the NOTAM.

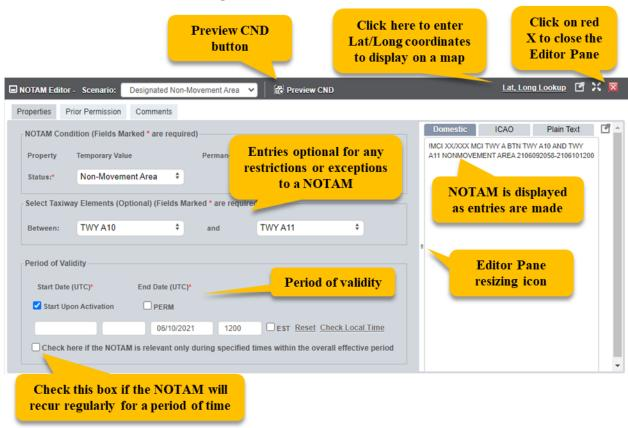
The NOTAM Details Pane can be resized using the dot in the pane separator between the Details Pane and the NOTAM Summary. Click the dot to grab it, and drag to resize the pane. To close the NOTAM Details Pane click the "X" at the top right of the pane.

ilters	NOTAM S	ummary			1	Rows: 50 Page:	1 Go Page 1 of 1	1	
Airports	Feature	Condition		Number	Start Date UTC	End Date UTC	Status		
MCI-Kansas City Intl	Taxiway	MCI TWY A2 CLSD 1907172049-1907180900		07/004	07/17/2019 2049	07/18/2019 0900	Active U		
MCI-Kansas City Inti	Taxiway	MCI TWY A CLSD 1907170023-1907172300		07/003	07/17/2019 0023	07/17/2019 2300	Active ①		
Keyword-All 9,6	Apron	MCI APRON GA RAMP WIP CONST ADJ W EDGE 1907240030-	1907240330	-	07/24/2019 0030	07/24/2019 0330	In Queue O		
Aerodrome	Apron	MCI APRON GA RAMP WIP CONST ADJ W EDGE 1907201200-1	907201500	07/002	07/20/2019 1200	07/20/2019 1500	Active		
	Runway	MCI RWY 09/27 E 1000FT CL SD 1906181738-1906212200		-	06/18/2019 1738	06/21/2019 2200	Draft		
Apron 👀	Runway	MCI RWY 09/27 W 500FT CLSD					Draft		
Obstruction Runway (OP)	Taxiway	MCI TWY E6 TWY DIRECTION SIGN FOR TWY E NOT STD 190 1908312300EST	121557-	02/181	02/12/2019 1557	08/31/2019 2300EST	Active		
Taxiway ற	Aerodrome	MCI AD PUSHBACK CLEARANCE REQUIRED ALL GATES 1901 1902062300		4	01/30/2019 2115	02/06/2019 2300	Error Activating		
Status	Taxiway	MCI TWY A3 HLDG PSN SIGN FOR RWY 1L/19R NOT STD 1901 1908312359	291359-	01/437	01/29/2019 1359	08/31/2019 2359	Active		
All @	Apron	MCI APRON PTCHY ICE 3 FT SNBNK 1901140508-1901162300E	ST	*	01/14/2019 0508	01/16/2019 2300EST	Error Activating		
Activation In Progress	Taxiway	MCI TWY PTCHY ICE 1901140505-1901162300EST			01/14/2019 0505	01/16/2019	Error Activating		
Cancelled Cancellation In Progress	NOTAM Detai	Is ( Reference ID: 52701970) Closure		-	R	esize the D		Nex	
Draft ()	HOTAM Statu					ane by adj		IVEA	
Error Activating 💿	Domestic: IM	CI 07/004 MCI TWY A2 CLSD 1907172049-1907180900							
Error Cancelling Expired	ICAO Format		Plain Text		ti	he resizing	icon		
Activation Faxed Cancellation Faxed In Queue (2)	07/004 NOTAM 1907172049 C)	NOTAM Number: Effective Time Fra	07/004 me	sas City Inti					
					iy, July 17, 2019 2049				
			Ending:	Thursday,	July 18, 2019 0900 (UTC)				
			Affected Areas						
			Taxiway:	A2					
			Operating Status:	Closed					
	Created by Nar	mada Airports. (Tel: 3425345346; Fax: 2223334455; Radio: 100.125	0						

#### Figure 35: Resizing lines in pane separator

## 5. NOTAM Editor Pane

The NOTAM Editor Pane opens when a New NOTAM is being created. It will also open below the NOTAM Summary Pane when a draft NOTAM is selected.



### Figure 36: NOTAM Editor Pane

**NOTE:** Once trained and authorized to use automated CNDs, issuers become responsible for clicking the Preview CND button and reviewing the Closure/Restriction Notice Diagram prior to issuing the NOTAM. The Preview CND button will be grayed out if it is not applicable to that scenario.

#### 6. Purpose

The NOTAM Editor Pane is used to populate NOTAM information when creating a New NOTAM and for editing draft NOTAMs. When clicking a Draft NOTAM in the NOTAM Summary, a "read only" version of the NOTAM Editor Pane will open. In order to make changes to the "read only" version of the Draft NOTAM, the User must first click the Edit tab to enable editing.

Page 37 NOTAM Manager User's Guide, NM R3.0 Version 3.0, June 30, 2021

#### 7. Using the NOTAM Editor Pane

The NOTAM Editor Pane contains data entry fields organized by tabs at the top where the User can enter new information (New NOTAM) or edit existing NOTAM information (Draft NOTAM). On the right side of the screen the NOTAM is displayed in Domestic (FAA Legacy), ICAO, or Plain Language format as it is being built. The current display format is highlighted in blue.

The NOTAM Editor Pane can be resized using the dot in the divider between the translation window and the NOTAM Summary. Click the dot to grab it, and drag to resize the pane. To close the NOTAM Editor Pane click the "X" at the top right of the pane.

# CHAPTER 8: CREATING A NEW NOTAM

New NOTAMs are created when there is NOTAM information that needs to be published that does not already exist in the NOTAM System. New NOTAMs are built using drop down menus. However, if the NOTAM cannot be entered using the existing drop down menu choices, the NOTAM information can be submitted using the Free Form template. (See CHAPTER 10: DRAFT NOTAMs)

### 1. Creating a New NOTAM

To create a new NOTAM:

a. Click the New Action tab





b. When the *New* action tab is clicked, the *Options* screen will appear. If the User has selected the Show Map feature in preferences, a map of the airport will be displayed.

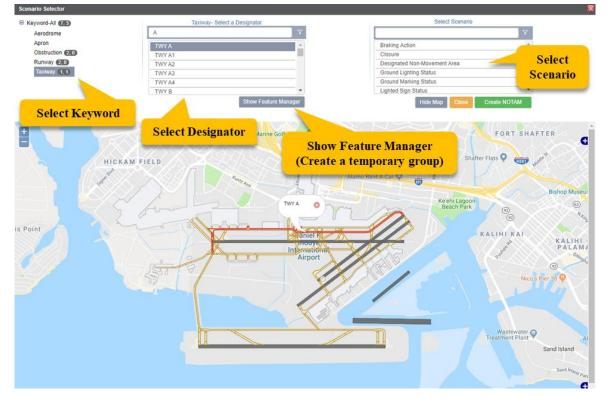


Figure 38: Options Screen

Page 39 NOTAM Manager User's Guide, NM R3.0 Version 3.0, June 30, 2021

- c. The Keyword Menu will appear. The possible selections are: Aerodrome; Apron/Ramp; Obstruction; Runway; and Taxiway
- d. Select a Keyword from the list. The User's selection is highlighted in blue.
- e. Select a specific Feature from the "Select a Designator" dropdown box. The User's selection will be highlighted in red on the map.
  - (a) An alternative to "Selecting a Designator" is the option to create a temporary Feature Manager Group by clicking on "Show Feature Manager". The two differences between this Feature Manager and the version in the Administration Tool Bar (see Page 11) are:
    - 1. That the "Show Feature Manager" group is saved as a number and there is no ability to give it a name
    - 2. The "Show Feature Manager" group is temporary and will disappear from the Designator options once the NOTAM it is used for is either cancelled or it expires.
- f. Select a scenario from the "Select Scenario" dropdown box. The User's selection will be highlighted in blue.
- g. Click *Create NOTAM*. The Editor Pane will appear on the screen.

#### 2. Editor Pane

The Editor Pane provides only the data fields necessary for the User to complete the NOTAM based on the scenario selected. This filtering happens automatically in the background.

- First, along the top, the User will see a drop down menu that shows the Scenario selected.
- Second, the User will see a bar with three tabs: Properties, Prior Permission and Comments.

roperties Pr	Scenario: Lighted Sign St. rior Permission Comments	nus	Y 🔀 Preview CND				at, Long Lookup [	3 X
	lition (Fields Marked * are requ	ired)			Domestic	ICAO	Plain Text	ľ
Sign Type:* Direction:	Holding position signSelect Value	*			IMCI XXXXXX MC LGT U/S 2106093		PSN SIGN FOR TWY G	
Status:*	Lights Unserviceable							
Between:	Select Value \$	and	Select Value	•				
For:	TWY G +							
Additional Int Location Description: (ex: RWY 13/31)	formation (Fields Marked * are	required)			7			
Period of Vali	idity							
Start Date	(UTC)* End Date (UT	c)*						
	on Activation							
Start Upo								

#### **Figure 40: Editor Pane**

## a. Properties Tab

The dropdown menus change based on the NOTAM being developed. Drop downs may include restrictions, exceptions, construction status, warning barriers, etc.

b. **Period of Validity**: This information must be filled out. All NOTAMs require an end date and time. Time must be entered as UTC.

The NOTAM start time will reflect the current time of activation	Period of Valid Start Date (	ity	Check here if the end date is possible of the content of the conte		Check here for an estimated NOTAM end time
Enter start/end dates/times	07/22/201		07/27/2019	0100	ST Reset Check Local Time
Check here to create a recurring schedule	Time Schedule Period of Validity: (4 da Day				Compare the UTC time entered
	Da	aily 🔹	SR 🔻	SS	Add Reset
	Day Daily	Start Tim SR	le	End Time SS	Delete
	•				

## Figure 39: Period of Validity

Check Local Time allows the user to compare the UTC time that has been entered to the local time.

If a NOTAM is active only during a specified time frame, check the corresponding box below the date and time boxes. The start and end times will automatically populate.

The options under Day are:

- Daily
- Monday, Tuesday, Wednesday, Thursday, Friday, Saturday, and Sunday.

Sunrise (SR) and Sunset (SS) are also available as options for start and end times.

Selecting option Daily <u>does not require/allow</u> the User to select an end day. The other options Monday, Tuesday, Wednesday, Thursday, Friday, Saturday, and Sunday require selection of an end day.

When multiple non-consecutive days are selected for a schedule, they are now displayed individually in the NOTAM with a space separating them (i.e., THU SAT MON).

When multiple (three or more) consecutive days are selected, a hyphen is used between the first and last day (i.e., THU-SAT).

**NOTE- CAUTION:** The schedules of intermittent NOTAMs **MUST** fall within the activation time frame of the NOTAM, otherwise the NOTAM is never considered "active."

#### c. Preview CND

#### Figure 40: Preview CND

Preview CND

If your airport has not yet been trained and authorized to use automated CNDs, you may disregard this button. If your airport is authorized and using automated CNDs, click this button prior to submitting the NOTAM to preview the CND. It is important to make sure the CND is correctly depicting the NOTAM before submitting it.

#### d. Prior Permission Tab

The prior permission tab is for situations where an airfield may be closed, unless the pilot receives prior permission. An example of this is an air show. These events often close runways and have special procedures for landing based on prior permissions. This tab is the same no matter what scenario the User has chosen.

NOTAM Editor - Scenario: Closure	Lat, Long Lookup 🗹 🔀 🛛
Properties Prior Permission Comments	
Exception	Domestic ICAO Plain Text
Prior Permission is required before	IHNL XX/XXX HNL TWY A CLSD EXC 2 HR PPR 112.3/1234567890 DLY SR-SS 1907221600-1907270100
Hour: 2 V Minute: 0 V	
Contact	n
Radio         112.3         MHz (100.000 - 400.000)         Phone         1234567890         (10 digits EX:8001234567)	

#### Figure 41: Prior Permission Tab

#### e. Comments Tab

The Comments Tab may be used for internal purposes at the discretion of the User. This information is not disseminated with the USNS NOTAM. It is only viewable by NOTAM Manager users and NOTAM recipients as identified on the distribution list. Comments are stored and can be viewed in the Change Log and the NOTAM Archive Report.

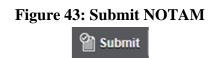
Page 43 NOTAM Manager User's Guide, NM R3.0 Version 3.0, June 30, 2021

#### Figure 42: Comments Tab

NOTAM Editor - Scenario: Work In Progress			La	it, Long Lookup	3	: 🛛
Properties Prior Permission Comments						
This information will not be part of the NOTAM and will be available for ATC and Airline d	ispatch view only.	Domestic I	ICAO	Plain Text		2
Tower received call at 2230 UTC		HNL XX/XXX HNL TW 1907172244-19071803		INT ADJ NORTH ED	DGE	

#### 3. NOTAM Submission and Confirmation

When the Submit tab is selected on the Action Toolbar, a confirmation message is received confirming that activation is intended. The message box contains the NOTAM and the User's contact information. By selecting "Yes" a confirmation message that the NOTAM was submitted appears.

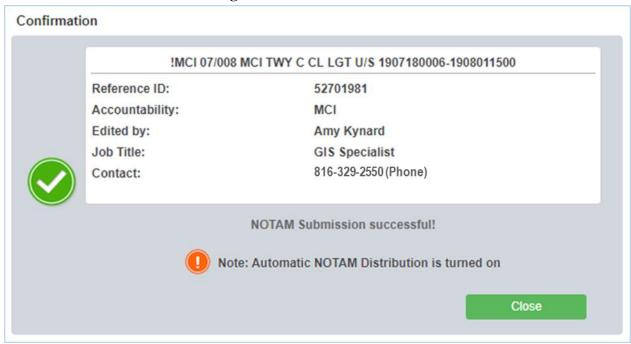


The *Submit* Tab will error check the NOTAM before submission. If it fails, an error message will be displayed. If no errors are found, the NOTAM is submitted.

	8	8	
Confirmat	ion		
	Do you want to Activate the	NOTAM?	
	IMCI XX/XXX	MCI TWY C CL LGT U/S 1907180005-1908011500	
	Accountability:	MCI	
	Edited by:	Amy Kynard	
	Job Title:	GIS Specialist	
?	Contact:	816-329-2550 (Phone)	
		Comments (optional)	
		1	
		No Yes	

When the NOTAM is issued and receives a NOTAM number, a Confirmation Message Box appears. The NOTAM shows up highlighted on the NOTAM Summary Pane and the NOTAM Details Pane opens displaying the NOTAM with the assigned USNS number.

## **Figure 44: Confirmation Message**



#### **Figure 45: Submission Notice**

## Figure 46: Format of final NOTAM

NOTAN SERVICE ACTIVE			Drawiewe	Maria
NOTAM Status: ACTIVE			Previous	Next
Domestic: IMCI 07/008 MCI TWY C CL LGT U/S 1907180006-1908011500				
ICAO Format	Plain Text			
07/008 NOTAMN Q) ZKC/QXXAS/IV/NBO/A/000/999/3917N09442W005 A) KMCI B)	Issuing Airport:	(MCI) Kansas City Inti		
1907180006 C) 1908011500 E) TAXIWAY C CL LGT U/S	NOTAM Number	: 07/008		
	Effective Time F	rame		
	Beginning:	Thursday, July 18, 2019 0006 (UTC)		
	Ending:	Thursday, August 1, 2019 1500 (UTC)		
	Affected Areas			
	Taxiway:	C		
	Type:	Centerline		
	Light Status:	Out of Service		

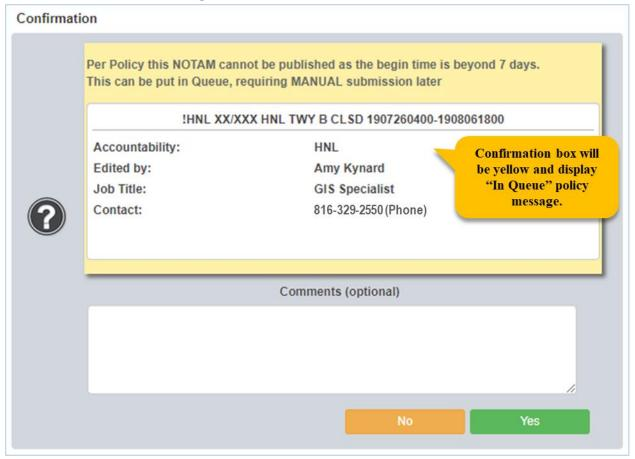
NOTE: NOTAMs Submitted beyond 7 days will be placed "In Queue."

Page 46 NOTAM Manager User's Guide, NM R3.0 Version 3.0, June 30, 2021

Foderal Aviation Pro	duction				User Administration 1 Jays from now, Which is			Is I My Profile I Preferences I Feedb Digital - AIM   NO Test RMLS   JUN 9 20	TAM - Manager
😭 New 📔 🎱 Cancel 🗎 Replace	📄 Сору	Edit 🛙 🖬 🕻	Delete 🛛 Error	Check 📱 Sav	e 📄 Change Log 🏻	Submit	2	9	Xa
Filters	NOTAM Sum	mary						System Message	Page 1 of 1
Airports	Feature	Condition				Number	Stan		-
MCI-Kansas City Inti	NOTAM Editor	- Scenario: Clos	sure	~	Preview CND			Lat, Long L	ookup 🗹 🔀 🕅
Keyword-All 19.0     Aerodrome     Apron     Obstruction     Runway (2.0     Taxiway (11.0     Status     All 19     Active 10     Activation in Progress     Cancelled     Cancellation in Progress	Operations: Aircraft Wingspan Greater Than: Tail Height Greater Than: Aircraft Weight Blw:	Reset Add	¢ ft lb	Aircraft Type: Aircraft Wingspan Less Than: Tail Height Less Than:		° R			
Draft	Exceptions (T	axway Open For)			Delete				
Error Activating Error Cancelling	In the second se				No Records				
NOTAM will be "In Queue" beca chosen start dat more than 7 da from current tin	put ause T te is 1 bys 1 5 6 22 29 5 6 29 5 6 20 20 20 20 20 20 20 20 20 20 20 20 20	30         1         2         3           7         8         9         10           11         0400	nd Date (UTC)*	2200	Est Reset Check				

## Figure 47: Error message generated

Page 47 NOTAM Manager User's Guide, NM R3.0 Version 3.0, June 30, 2021



#### **Figure 50: In Queue Confirmation Box**

**NOTE:** The NOTAM is placed in "In Queue" and will have to be manually submitted later.

Confirmation		
	HNL XX/XXX HN	IL TWY B CLSD 1907260400-1908061800
	Reference ID:	52701977
	Accountability:	HNL
	Edited by:	Amy Kynard
	Job Title:	GIS Specialist
<b>Q</b>	Contact:	816-329-2550 (Phone)
	Please MANUALLY subm	nit this NOTAM when begin time is within 7 days
		Close

## Figure 48: NOTAM will have to be manually submitted

Figure 49: NOTAM start time now within 7 days, ready for manual submission

INOTAM S	ummary		RO	ws: 50	Page:	1 Go Page 1 of 1
Feature	Condition	Number	Start Date UTC	End Date U	JTC	Status
Taxiway	MCI TWY A2 CLSD 1907172049-1907180900	07/004	07/17/2019 2049	07/18/20	19 0900	Active 🕕
Faxiway	MCI TWY A CLSD 1907170023 1907172300	07/003	07/17/2019 0023	07/17/20	19 2300	
Apron	MCI APRON GA RAMP WIP CONST ADJ W EDGE 1907240030-1907240330		07/24/2019 0030	07/24/20	19 0330	In Queue 🧿
Apron	MCI APRON GA RAMP WIP CONST ADJ W EDGE 1907201200-1907201500	07/002	07/20/2019 1200	07/20/20	19 1500	Active
Runway	MCI RWY 09/27 E 1000FT CLSD 1906181738-1906212200	-	06/18/2019 1738	06/21/20	19 2200	D .c
Runway	MCI RWY 09/27 W 500FT CLSD	6				Jraft
Taxiway	MCI TWY E6 TWY DIRECTION SIGN FOR TWY E NOT STD 1902121557- 1908312300EST	Whe	n the orange	circle	1	Active
Aerodrome	MCI AD PUSHBACK CLEARANCE REQUIRED ALL GATES 1901302115- 1902062300	app	ears, the NO	ГАМ	2300	Error Activating
Taxiway	MCI TWY A3 HLDG PSN SIGN FOR RWY 1L/19R NOT STD 1901291359- 1908312359	c	an be manua	lly	2359	Active
Apron	MCI APRON PTCHY ICE 3 FT SNBNK 1901140508-1901162300EST		submitted.			Error Activating
Taxiway	MCI TWY PTCHY ICE 1901140505-1901162300EST		01/14/2019 0505	2300EST		Error Activating
Apron	MCI APRON TXL A9 BTN TWY B AND TERMINAL A APN CLSD 1809251509-PERM.	. 09/112 🗹	09/25/2018 1509	PERM		Active 0
Apron	MCI APRON TXL G BTN TWY B AND TXL G1 CLSD 1806082006-PERM	06/045	06/08/2018 2006	PERM		Active 0
Taxiway	MCI TWY F IRREGULAR SFC 1806161409-2011272359	06/077	06/16/2018 1409	11/27/20	20 2359	Active
Aerodrome	CONSTRUCTION ON AIRPORT - SEE CONSTRUCTION GRAPHIC	N/A	04/29/2016 1148			Active

**NOTE:** The NOTAM will remain "In Queue" until it is either manually activated or deleted.

Page 49 NOTAM Manager User's Guide, NM R3.0 Version 3.0, June 30, 2021

## CHAPTER 9: CANCELLING, REPLACING AND COPYING NOTAMS

#### 1. Cancelling a NOTAM

a. The Cancel action tab is used to cancel an active NOTAM before its end time.

New 🛛 🖓 Cancel 🚍 Repl		📓 Edit 🔲 Delete 🔞 Error Check 🖏 Save 🗎 Cha							×
ters	NOTAM S	ummary	S	elect tl	he Active		Page:	1 Go Page 1	of 1
Airports	Feature	Condition	NOT	1 3 4 4 4	be cancel	Lad .	UTC	Status	
MCI-Kansas City Inti	Taxiway	MCI TWY A2 CLSD 1907172049-1907180900	NOL	ANI LO	be cancel	lea	9 0900	Active 🔍	
wici-kansas city inti	Taxiway	MCI TWY A CLSD 1907170023 1907172300-					0.2300	Expired	
Keyword-All (8,6)	Apron	MCI APRON GA RAMP WIP CONST ADJ W EDGE 1907240030-	1907240330		07/24/2019 0030	07/24/201	9 0330	In Queue O	
	Apron	MCI APRON GA RAMP WIP CONST ADJ W EDGE 1907201200-	1907201500	07/002	07/20/2019 1200	07/20/201	9 1500	Active	
Aerodrome	Runway	MCI RWY 09/27 E 1000FT CL SD 1906181738-1906212200		-	06/18/2019 1738	06/21/201	9 2200	Draft	
Apron 🛐 D	Runway	MCI RWY 09/27 W 500FT CLSD						Draft	
Obstruction Runway (OP)	Taxiway	MCI TWY E6 TWY DIRECTION SIGN FOR TWY E NOT STD 190 1908312300EST	2121557-	02/181	02/12/2019 1557	08/31/201 2300EST		Active	
Taxiway (10)	Aerodrome	MCI AD PUSHBACK CLEARANCE REQUIRED ALL GATES 1901 1902062300		÷.	01/30/2019 2115	02/06/201	9 2300	Error Activating	
Status	Taxiway	MCI TWY A3 HLDG PSN SIGN FOR RWY 1L/19R NOT STD 1901 1908312359	291359-	01/437	01/29/2019 1359	08/31/201	9 2359	Active	
All 22 Active 13	Apron	MCI APRON PTCHY ICE 3 FT SNBNK 1901140508-1901162300E	ST	8	01/14/2019 0508	01/16/201 2300EST		Error Activating	
Activation In Progress	Taxiway	MCI TWY PTCHY ICE 1901140505-1901162300EST		-	01/14/2019 0505	01/16/201 2300EST		Error Activating	
Cancelled Cancellation In Progress	NOTAM Detail	is ( Reference ID: 52701970) Closure							=
Draft ()	NOTAM Status	ACTIVE						Previous	Next
Error Activating	Domestic: !M	CI 07/004 MCI TWY A2 CLSD 1907172049-1907180900							
Error Cancelling Expired	ICAO Format		Plain Text						
Activation Faxed Cancellation Faxed In Queue		N Q) ZKC/QMXLC/IV/NBO/A/000/999/3917N09442W005 A) KMCI B) 1907180900 E) TWY A2 CLSD	NOTAM Number: Effective Time Fra Beginning: Ending: Affected Areas	ime Wednesday, Thursday, Ju A2	s City Intl July 17, 2019 2049 (U Iy 18, 2019 0900 (UT(				

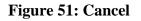
### Figure 50: Existing NOTAM

b. Select the Active NOTAM to be cancelled. The selected NOTAM will be highlighted and NOTAM Details Pane will be displayed.

**NOTE:** Only NOTAMs created in NOTAM Manager can be cancelled through NOTAM Manager.

**NOTE:** To cancel a CND, you must cancel the relevant NOTAM(s) – the CND itself cannot be cancelled.

c. Select Cancel.





Confirma	ition
	Do you want to CANCEL the NOTAM ?
	Domestic: IMCI 07/004 MCI TWY A2 CLSD 1907172049-1907180900
?	Created by Amy Kynard, (Tel: 816-329-2550; Fax: ; Radio: ) Reason for cancellation (optional)
	<ul> <li>Hazard no longer exists.</li> <li>Details of Hazard have changed. A new NOTAM will be issued.</li> <li>Issued NOTAM is incorrect.</li> <li>Other</li> </ul>
	Close Cancel NOTAM

After selecting Cancel, a confirmation box will appear confirming the intent to cancel the selected NOTAM. Entering the reason for the cancellation is optional. Not entering a reason will not affect the cancellation process. The "Reason for cancellation" comments will appear in the NOTAM Archive Report.

NOTE: To disregard the request to cancel the NOTAM, Close must be selected.

d. Cancellation Confirmation

Figure 53: Cancellation No	Notice
----------------------------	--------

Confirmat	ion
	NOTAM successfully cancelled! Note: Automatic NOTAM Distribution is turned off
	Close

Page 51 NOTAM Manager User's Guide, NM R3.0 Version 3.0, June 30, 2021 After receiving Confirmation, the NOTAM is now cancelled. This NOTAM will appear in the NOTAM Summary Pane as a cancelled NOTAM.

	Č		-				
NOTAM S	ummary		R	ows: 50	Page	1	Go Page 1 of 1
Feature	Condition	Number	Start Date UTC	End Date	e UTC	Sta	tus
Apron	MCI APRON GA RAMP WIP CONST ADJ W EDGE 1907201200 1907201500	07/002	07/20/2019 1200	07/20/	2019 150	Đ.	<b>Cancelled</b>
<del>Taxiway</del>	MCI TWY A2 CLSD 1907172049 1907180900	07/004	07/17/2019 2049	07/18/	2019 090	0	Gancelled
<del>Taxiway</del>	MCI TWY A CLSD 1907170023 1907172300	07/003	07/17/2019 0023	07/17/	2019 230	Đ.	Ex
Apron	MCI APRON GA RAMP WIP CONST ADJ W EDGE 1907240030-1907240330		07/24/2019 00				
Runway	MCI RWY 09/27 E 1000FT CLSD 1906181738-1906212200	-	06/18/2019 1	Canc	elled	NO	TAMs will
Runway	MCI RWY 09/27 W 500FT CLSD	0.00					
Taxiway	MCI TWY E6 TWY DIRECTION SIGN FOR TWY E NOT STD 1902121557- 1908312300EST	02/181	02/12/2019 1	havea	a line	thre	ough them
Aerodrome	MCI AD PUSHBACK CLEARANCE REQUIRED ALL GATES 1901302115- 1902062300	-	01/30/2019 2115	02/06/	2019 230	0	Error Activating
Taxiway	MCI TWY A3 HLDG PSN SIGN FOR RWY 1L/19R NOT STD 1901291359- 1908312359	01/437	01/29/2019 1359	08/31/	2019 235	9	Active
Apron	MCI APRON PTCHY ICE 3 FT SNBNK 1901140508-1901162300EST	-	01/14/2019 0508	01/16/ 2300E			Error Activating
Taxiway	MCI TWY PTCHY ICE 1901140505-1901162300EST	-	01/14/2019 0505	01/16/ 2300E			Error Activating
Apron	MCI APRON TXL A9 BTN TWY B AND TERMINAL A APN CLSD 1809251509-PERM.	. 09/112 📝	09/25/2018 1509	PERM	1		Active 🖲
Apron	MCI APRON TXL G BTN TWY B AND TXL G1 CLSD 1806082006-PERM	06/045	06/08/2018 2006	PERM	1		Active 0
Taxiway	MCI TWY F IRREGULAR SFC 1806161409-2011272359	06/077	06/16/2018 1409	11/27/	2020 235	9	Active
Aerodrome	CONSTRUCTION ON AIRPORT - SEE CONSTRUCTION GRAPHIC	N/A	04/29/2016 1148				Active

#### **Figure 54: NOTAM Summary Pane**

### 2. Replacing an Active NOTAM



The *Replace* action tab is used to cancel an active NOTAM and replace it with a similar NOTAM.

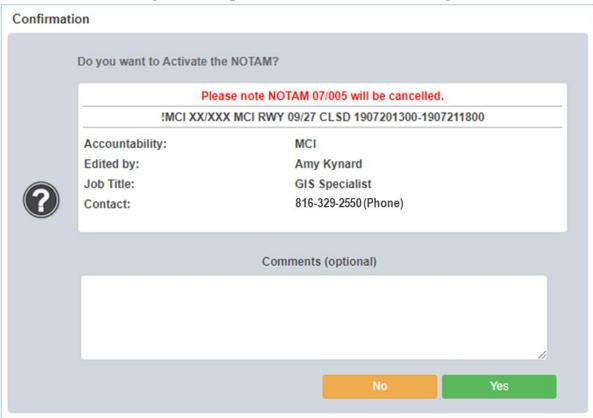
- a. Select an active NOTAM.
- b. Select Replace.
- c. Select Proceed with REPLACE Confirmation Pop-up.



Confirmation			
Do you want to REPLACE	the NOTAM ? Close	Proceed	

- d. Change the appropriate fields.
- e. Click the Submit tab when finished.
- f. Click yes in the Confirmation Message.
- g. Click Close in the Replacement Notice.

Page 52 NOTAM Manager User's Guide, NM R3.0 Version 3.0, June 30, 2021



#### Figure 60: Replacement Confirmation Message

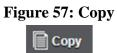
## **Figure 61: Replacement Notice**

Confirmat	ion		
		NOTAM 07/005 is cancelled.	<u>^</u>
	IMCI 07/006 MCI RWY 09/27 CLSD 1907201300-1907211800		
	Reference ID:	52701978	
	Accountability:	MCI	
	Edited by:	Amy Kynard	
	Job Title:	GIS Specialist	
$\sim$	Contact:	816-329-2550 (Phone)	-
		NOTAM Submission successful!	
	🕕 Not	e: Automatic NOTAM Distribution is turned on	
		-	Close

**NOTE:** The initial NOTAM will **not** cancel until the replacement NOTAM is activated.

Page 53 NOTAM Manager User's Guide, NM R3.0 Version 3.0, June 30, 2021

## 3. Copying an Active, Cancelled or Expired NOTAM



The *Copy* tab is to be used to mimic the data in an active, cancelled or expired NOTAM.

- a. Select the active, cancelled or expired NOTAM in the NOTAM Summary Pane.
- b. Change the appropriate fields.
- c. Click the Submit tab when finished.

## CHAPTER 10: DRAFT NOTAMs

1. Saving and Editing a NOTAM as a Draft



a. To create a draft NOTAM, populate the NOTAM information as if creating a new NOTAM and select *Save*. This will save the draft NOTAM in the NOTAM Summary Pane.

Alert					
	<b>?</b>	)o you want t	o Save as Dra	ift?	
		No	Yes		
			100		

Figure 59: Save as Draft Confirmation Message

- b. Editing an existing Draft or In Queue NOTAM:
  - (a) To edit a Draft or In Queue NOTAM, select the NOTAM from the NOTAM Summary Pane and click the *Edit tab*.



- (b) Make the appropriate changes.
- (c) Select *Save* or *Submit*.

#### 2. Deleting a draft NOTAM

The delete function is to be used to delete a draft NOTAM. This only works for draft NOTAMs. It will **not** work for existing NOTAMs.

### Figure 61: Delete Tab

🔟 Delete

**NOTE:** Once deleted, the Draft NOTAM information cannot be accessed.

- a. To delete a draft NOTAM click on the draft NOTAM in the NOTAM Summary Pane.
- b. Select the Edit tab, which will enable the Delete tab.

#### **Figure 62: Deletion Confirmation Message**

Confirmation		
Co you wa	nt to Delete the draft ? Cancel	Delete

c. The draft NOTAM has been deleted.

## 3. Error-checking a Draft NOTAM or a NOTAM not yet submitted

The *Error Check* tab may be used on draft NOTAMs and NOTAMs being created before submission. This will validate the NOTAM against all business rules, but it will **not** activate the NOTAM.



- a. Click the *Error Check* tab.
- b. Any missing or erroneous fields will be highlighted. The Error Check will indicate whether the NOTAM passes all the proper validation rules. If errors are noted, correct the NOTAM before submitting.

#### Figure 64: Error Message

rror Ch	eck Results
?	Errors: Start Time cannot be more than 20 minutes before the current UTC time OK

If no errors are identified, the NOTAM is now validated and may be submitted.

### 4. Submit NOTAM

To activate the NOTAM, click *Submit*.

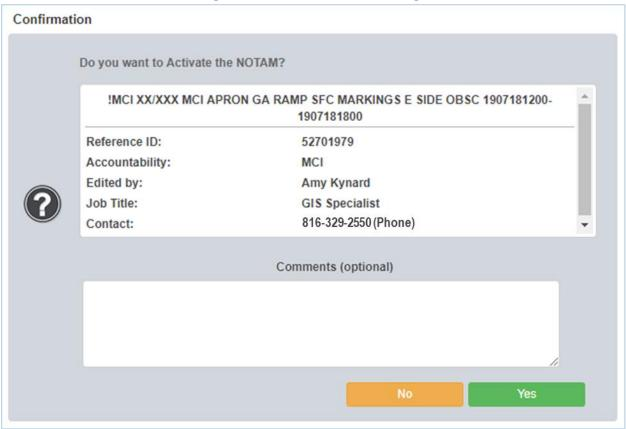
## Figure 70: Submit NOTAM Tab

省 Submit

To submit a NOTAM start from a *New* NOTAM or a draft NOTAM. Whether a *New* NOTAM or a draft NOTAM, make sure all data entered is correct.

The *Submit* Tab will error check the NOTAM before submission. If it fails, an error message will be displayed. If no errors are found, the NOTAM is submitted.

Page 57 NOTAM Manager User's Guide, NM R3.0 Version 3.0, June 30, 2021



#### **Figure 71: Confirmation Message**

- a. Double check the *Confirmation message* to ensure NOTAM validity.
- b. Select **Yes** on the Confirmation Message.

	MCI 07/007 MCI APRO	ON GA RAMP SFC MARKINGS E SIDE OBSC 1907181200- 1907181800	-
	Reference ID:	52701979	
	Accountability:	MCI	
	Edited by:	Amy Kynard	
	Job Title:	GIS Specialist	
$\checkmark$	Contact:	816-329-2550 (Phone)	-
		NOTAM Submission successful!	
	🕕 Not	e: Automatic NOTAM Distribution is turned on	
		Close	

c. The Confirmation message will display after the NOTAM has been assigned a NOTAM number. The NOTAM is now active. Select "**Close**" to close the Submission Notice confirmation box. This NOTAM will be displayed on the NOTAM Summary Pane.

#### **Figure 65: Submission Notice**

# CHAPTER 11: ENTERING A FREE FORM NOTAM

## 1. Creation of Free Form NOTAMs

On occasion, there may be a NOTAM that has to be issued and a scenario is not available in the drop down menu. If this occurs, the Free Form option is available. This allows the User to type the scenario via Free Form. When the NOTAM is submitted, it is routed to Flight Service to be processed. Free Form should not be used unless the desired NOTAM has the two following characteristics: the NOTAM does not fit in any of the other templates and the NOTAM falls under the airport's authority.

- a. Click on New.
- b. Select Keyword.
- c. Select Designator. If none available, select Free Form TWY or Apron as appropriate.
- d. Scroll down and Highlight "Free Form" in the Scenario list.
- e. Select Create NOTAM.

eyword-All (5,5) Aerodrome Apron (5,5) Obstruction Rumway (5,5) Taxtemy (5,6)	Taxiway-Select	a Designator	Select Scenario Ground Marking Status Lighted Sign Status Surface Condition Surface Defects	•
. Select Keywor	d TWY J TWY K	Show Feature Manager 4. Select Free Form	Vork In Progress Free Form Hide Map Crose Scenario	Create NOTAM
3. Select	Designator		ww 120m St <b>5.</b> Select Cr	eate NOTAM
		Parts st Kancon Otau Intr TWYF	<b>W</b> 112 81	

#### **Figure 66: Free Form**

Page 60 NOTAM Manager User's Guide, NM R3.0 Version 3.0, June 30, 2021

NOTAM Editor - Scenario:	Free Form	✓ 🔀 Preview CND	Lat, Long Lookup 🗹	X 🗵
Properties Prior Permission	Comments			
Enter NOTAM Condition	RTH OF TWY A5 CLSD EXC 2	Preview CND, if applicable	Domestic         ICAO         Plain Text           IMCLXXXXXX MCI TWY A NORTH OF TWY A5 CLSD EXC 2HR         PPR 2106092124-2106161800	ð ^
С	heck Closure/F	Restriction NOTAM box, if desired/	/applicable	
Period of Validity Start Date (UTC)*	End Date (UTC)*	Enter Per	iod of Validity	
Start Upon Activation	PERM 06/16/2021 AM is relevant only duri	1800 EST <u>Reset Check Local Time</u> ng specified times within the overall effective period		

### Figure 67: Free Form NOTAM Template

- f. Type in your NOTAM text ensure information entered is consistent with business rules.
- g. If your airport is authorized to use automated CNDs and you want the NOTAM to appear on the Closure/Restriction Notice Diagram, check the Closure/Restriction NOTAM box. If your airport is not yet authorized to use automated CNDs, please disregard this checkbox.
- h. Enter the Start and Stop Dates and Times.
- i. If you checked the Closure/Restriction NOTAM box, preview the CND.
- j. Click on Submit.

#### **Figure 68: Confirmation Message**

IMCI XX/XXX MCI	TWY F CLSD EXC 2 HR PPR 1907172353-19	07311800
Accountability:	MCI	
Edited by:	Amy Kynard	
Job Title:	GIS Specialist	
Contact:	816-329-2550 (Phone)	
	Comments (optional)	

Page 61 NOTAM Manager User's Guide, NM R3.0 Version 3.0, June 30, 2021

onfirma		TWY F CLSD EXC 2 HR PPR 1907172358-1907311800
	Reference ID:	52701980
	Accountability:	MCI
	Edited by:	Amy Kynard
-	Job Title:	GIS Specialist
	Contact:	816-329-2550 (Phone)
		is in progress and Your reference ID is 52701980 : Automatic NOTAM Distribution is turned on
		Close

#### **Figure 69: Activation Confirmation Message**

## CONTINENTAL US AND HAWAII:

Upon receipt of Confirmation pop-up, a NOTAM is sent to the appropriate Flight Service Station. The NOTAM appears in the NOTAM Summary Pane without a NOTAM number and with "Activation in Progress" in the Status column.

A Flight Service specialist will enter the NOTAM into the NOTAM System.

When the NOTAM is received back from the USNS, the NOTAM number is inserted and the status changes to "Active" in the NOTAM Summary Pane. If a change has been made to the Free Form NOTAM, the edited NOTAM will replace the original NOTAM.

	Summary						
Feature	Condition		Number	Start Date UTC	End Date UTC	Status	
Apron	MCI APRON GA RAMP WIP CONST ADJ W EDGE 1907201200 1907201500		07/002	07/20/2010 1200	07/20/2019 1500	Gancelled	
Apron	MCI APRON TXL G BTN TWY B AND TXL G1 CLSD 1806082006-PERM		06/045 📝	06/08/2018 2006	PERM	Active 0	
Runway	MCI RWY 09/27 CLSD 1907201000 1907211800		07/005	07/20/2019 1000	07/21/2010 1800	Gancelled	
Runway	MCI RWY 09/27			06/18/2019 1738	06/21/2019 2200	Draft	
Runway	MCI RWY 09/27	NOTAM will not have a	07/006	07/20/2019 1300	07/21/2019 1800	Active	
Faxiway	MCI TWY A3 HL 1908312359	NOTAM number until	01/437	01/29/2019 1359	08/31/2019 2359	Active	
axiway	MCI TWY PTCH	assigned by USNS.		01/14/2019 0505	01/16/2019 2300EST	Error Activating	
laxiway	MGI TWY A CLS.		07/003	07/17/2010 0023	07/17/2019 2300	Expired	
<del>axiway</del>	MCI TWY A2 CLSD 1907172049 1907180900		07/004	07/17/2010 2049	07/18/2019 0900	Gancelled	
axiway	MCI TWY F CLSD EXC 2 HR PPR 1907172358-1907311800			07/17/2019 2358	07/31/2019 1800	Activation In Progress	
faxiway	MCI TWY E6 TWY DIRECTION SIGN FOR TWY E NOT STD 1902121557- 1908312300EST		02/181	02/12/2019 1557	08/31/2019 2300EST	Active	
faxiway	MCI TWY F IRREGULAR SFC 1806161409-2011272359		06/077	06/16/2018 1409	11/27/2020 2359	Active	
NOTAM Deta	ils ( Reference ID: 527	01980) Free Form NOTAM Activation				÷.	×
						Previous Nex	xt

#### Figure 70: Free Form NOTAM Activation in Progress

Created by Amy Kynard, (Tel: 8163292550, Fax: ; Radio: )

**NOTE: For locations served by an AFSS using the OASIS system (Currently all of Alaska),** in place of an E NOTAM being generated, a fax will be sent to the AFSS with the Free Form NOTAM information. The AFSS will then use the legacy process for submitting the NOTAM to the US NOTAM System.

- The NOTAM will appear on the NOTAM Summary Pane briefly with a status of "Activation in Progress."
- When the Fax is successfully delivered to the AFSS, the status changes to "Activation Faxed."
- The AFSS will then enter the NOTAM into the USNS.
- When NOTAM Manager receives the numbered NOTAM from USNS, an additional entry will appear in the NOTAM Summary Pane. It is the official numbered NOTAM which will have an "Active" status.
- At this point, there will be two entries in the NOTAM Summary. The official numbered NOTAM which will be in "Active" status, and the original Free Form request which will be in "Activation Faxed" status. The request will not have a NOTAM number.
- At this stage, the User may choose to delete the original Free Form request from the summary as it will no longer be needed.

**NOTE:** The NOTAM will not appear on the CND (if applicable) until it has been approved by Flight Services.

### 2. Cancellation of Free Form NOTAMs

- a. Select the Active NOTAM and select *Cancel NOTAM* from the Action bar.
- b. The Active NOTAM will then show "Cancellation in Progress."
- c. When the Fax is successfully delivered to the AFSS, the NOTAM status changes to "Cancellation Faxed." (Alaska Only)
- d. When the cancellation is delivered by USNS, the numbered NOTAM will reflect a "Cancelled" status with a horizontal line through the entire NOTAM.
- e. If the NOTAM expires, the status will change to "Expired" and a horizontal line through the NOTAM will be observed.

## CHAPTER 12: HELP

### 1. AIM Operations Customer Support

AIM Operations Customer Support is available during the following hours:

- Hours: 24 hours a day, 7 days a week.
- Telephone Number: 1-866-466-1336

### 2. Help Desk

The Help Desk will assist with the following functions:

- Use of NOTAM Manager software
- Administrator password reset
- System troubles
- Recommendations for system improvements

# Appendix 1. JO 7340.2K - Contractions

This order contains the approved word and phrase contractions used by personnel of the Federal Aviation Administration (FAA). It is also used by other agencies that provide air traffic control, communications, weather, charting, and associated services.

Page 66 NOTAM Manager User's Guide, NM R3.0 Version 3.0, June 30, 2021

# Appendix 2. JO 7930.2S - Notices to Airmen (NOTAM)

This order prescribes procedures used to obtain, format, and disseminate information on unanticipated or temporary changes to components of, or hazards in, the National Airspace System (NAS) until the associated aeronautical charts and related publications have been amended. The NOTAM system is not intended to be used to advertise data already published or charted.

# Appendix 3. Advisory Circular 150/5200-28F

Notices to Airmen for Airport Operators:

This advisory circular (AC) provides guidance on using the NOTAM system for airport condition reporting.

This material is intended primarily for airport operators, or their agents, who monitor and manage the day-to-day operation of the airport and who may also have operational responsibility for certain airport-related facilities.

# Appendix 4. Advisory Circular 150/5200-30D

Airport Winter Safety and Operations:

This advisory circular provides guidance to assist airport operators in developing a snow and ice control plan, conducting and reporting runway friction surveys, and establishing snow removal and control procedures.